



CONTENTS

Protecting – Switching – Monitoring | Product Overview 2023/24

0 Introduction		1.2 Thermal-magnetic		4140/5140	38
Contents	2	circuit breakers		9510	38
The company	4	201	.24		
Technical information	6	2210-S	.24	1.5 Power entry modules	
		2210-T	.26	X3120/X3130	40
1 Circuit breakers &		2215	.26	XR38	40
circuit protectors		2216-S	.26		
Overview	12	3120-NM1	.26	2 Electronic overcurrent	
		3300/3400/3500/3600/3900	.28	protection AC and DC	
1.1 Thermal circuit breakers		4230-T	.28	Overview	42
104/105/106	14				
1110/1115	14	1.3 Magnetic and hydraulic-		2.1 DC electronic	
1140-E/-F/-G	16	magnetic circuit breakers		overcurrent protection	
1140-G15	16	808	.30	ESS22-T	44
1160	16	8340-G	.32	ESS30-S	44
1170/1176	16	8340-F	.32	ESS31-T	46
1180	18	8340-T	.32	ESX10/ESX10-S	46
1410-F	18	8345	.32	ESX10-T	46
1410-L/-G	18			REF16-S	46
1610/1616	18	1.4 High performance CBEs		EM12-T	48
1620/1626	20	410/520/530	34	PM12	48
1658	20	412/413	34	REX12-T	48
3120-N	20	437	.36	REX22D	48
3130	20	446/447/449	36		
3131	22	452	.36	2.2 AC electronic	
3140	22	482	.36	overcurrent protection	
4130	22	483/583	38	EBU10-T	50
2-5700	22	4120	38		

3 Relays		Module 18plus74	5.3 CPC12 ControlPlex® System
Overview	52	SVS0474 SVS2574	Overview92
3.1 Solid state relays			CPC1294
ESR10	54	4.2 Customer-specific	REX12D94
		system solutions	REX22D94
3.2 Timer relays		Overview76	
ETR10	56		5.4 CPC20 ControlPlex® System
		4.3 Power-D-Box® Systems	Overview96
3.3 Special relays		Overview78	
EXR10	58		18plus module98
		Power-D-Box® Printed Circuit Board	ESX60D98
3.4 Power relays		Version80	CPC2098
MPR10/MPR20	60	Power-D-Box® Economy	
HPR10		Power-D-Box® High Power 80	5.5 ControlPlex® Rack
EPR10		Power Distribution Module80	Overview100
3.5 High voltage relays		5 Intelligent power	Power-D-Box ° CP102
HVR10	64	distribution systems	ESX300-S minus/plus 102
		Overview82	EAI300102
3.6 Solid state remote			RCI11/RSI10102
power controllers		5.1 Smart Control Systems® SCS	
E-1048-S6	66	Overview84	5.6 PowerPlex® Systems
E-1048-S7	66		Overview104
E-1072-128	68	SCS10, SCS20, SCS3086	
E-1048-8I	68	SCS20086	PowerPlex® HMI Solutions 106
E-1072-100	68	SCS100086	PowerPlex® Power Module 106
SPR10-T	68	SCS300086	PowerPlex® Suite 106
			PowerPlex® Service/Support 106
4 Conventional power		5.2 EM12D ControlPlex® System	
distribution systems		Overview88	Subsidiaries and representatives
Overview70			Contact 108
		EM12D90	
4.1 Power distribution		PM1290	
systems/modules		REX12D90	
Overview	72	REX22D90	
Module 17 plus	74		

WE PROTECT LIVES AND ASSETS



Founded in 1948, E-T-A pioneered in the development of precision performance circuit breakers for equipment protection and is now the market leader in the field of overcurrent protection and power distribution. We produce a wide range of circuit breakers for equipment protection, solid state relays and remote power controllers as well as system solutions for the global markets in our production facilities in Germany, Tunisia, Indonesia and the USA. Our products are sold by a world-wide network of E-T-A subsidiaries, representatives and sales partners.

E-T-A products provide protection. In everything we do, with each and every unit we produce that our customers install in their applications, we protect people and machines against the effects of overcurrent and short circuit. For this purpose, we offer mechanical and electronic solutions, single components or entire systems, standardised or customer-specific products. We ensure that the current, without which our modern life is simply unthinkable, remains manageable and that it does not cause any damage in the event of a failure.

We always strive to protect life and limb. But it is also a matter of protecting assets. We ensure that the equipment, machines and vehicles where our devices are installed do not get damaged and that they function and work constantly and that they are paid off in the end.

We make sure that all things equipped with our products are more reliable, more capable and above all safer, whether it is a production line, a garden shredder, a truck or an aircraft.

We know that you want to offer your customers the best possible solution. You'll manage even better by using E-T-A's high quality solutions. We hope we can support you with our products and make the world a little safer. Please do not hesitate to get in touch.

Juh A-Seer Jukichk. C. blube

44-1- Sau Daves

The Management Board of E-T-A Elektrotechnische Apparate GmbH

TECHNICAL INFORMATION

The right E-T-A product for every application. We offer many products in the circuit breaker and monitoring equipment area for just as many markets and applications. Unlike devices for the undifferentiated mass market, E-T-A solutions are tailor-made for the intended purpose in terms of protecting, switching and monitoring.

E-T-A focuses on industries to ensure that the individual sectors are supported by experienced sales persons. These experts know their customers' requirements and the special requirements of the corresponding industries. Together with their customers, they develop ground-breaking and sustainable solutions. These are our key markets:

AUTOMATION:

Overcurrent protection and power distribution for machine construction and process control

EQUIPMENT:

Medical equipment, professional tools, equipment control

TRANSPORTATION:

Vehicles, aerospace, railway and marine

AUTOMATION

Automation technology is traditionally one of E-T-A's key markets for circuit breakers for equipment protection. E-T-A products provide high performance and cost-saving solutions in a remarkably slim design - particularly suitable for control cabinets where space is at a premium. Switch mode power supplies with their particular performance characteristics are widely used in the automation industry today. They require a specific protection design to prevent overloaded loads from shutting down complete systems. This a vital aspect when looking at the profitability of plants. E-T-A's electronic circuit breakers provide state-of-the-art protection without compromise.

Efficient, space- and cost-saving installation and wiring of the components is realised in the control cabinet through modular and flexibly designed power distribution systems.

EQUIPMENT

E-T-A offers a wide range of protection equipment for applications in the areas of household and garden appliances and professional tools and equipment, including e.g. circuit breakers for medical equipment, perfectly tailored to the special requirements of this industry.

TRANSPORTATION

E-T-A offers a wide range of products





for protecting, switching and monitoring electrical loads in passenger cars and utility vehicles of all kinds (trucks, buses, construction machinery, agricultural machinery, specialty vehicles). The product portfolio ranges from circuit breakers - as replacement for conventional blade fuses - to electronic relays, power relays, battery master switches and intelligent CAN power distribution modules.

For aerospace applications, E-T-A supplies special high performance circuit breakers which meet all the requirements of the relevant aircraft standards and which have all necessary approvals required for the installation in all types of aircrafts or helicopters. Some of these products even meet far higher standards than required for civil aviation.

Railway applications include wall socket protection for laptops as well as complete control cabinets for power distribution.

E-T-A has a comprehensive portfolio of circuit breakers for power distribution in boats. One of our most widely used products is our rocker switch with integral overcurrent protection. Our portfolio for the marine industry is completed with bus-controlled systems and battery master switches which were specifically designed to meet the high requirements of this sector.

QUALITY STRATEGY

E-T-A solutions protect human lives and

high material and brand assets. Safety and reliability are the basic requirements in all areas of the company.

Impeccable quality, short delivery times, absolute supply reliability and competitive prices are the pre-requisites for our success on the global markets. Responsibility for E-T-A's quality standards is shared by each and every employee. Together, we continuously develop the required qualifications and working environments for this shared goal. In this way, all employees get the chance to provide and ensure flawless performance by themselves. An essential basis is the documentation of our knowledge. Our management board actively lives our quality strategy.

Impeccable quality is ensured by robust design, flawless parts and optimised processes. Our products and processes are subject to continuous reviews and improvement. We put our focus on methodical error prevention instead of trouble-shooting.

A proof for unmatched reliability: E-T-A's accredited test laboratory. All of E-T-A's low voltage switchgear is subject to strict quality inspection in our own test laboratory. It is approved according to the DIN EN ISO/IEC 17025 »Allgemeine Anforderungen an die Kompetenz von Prüf- und Kalibrierlaboratorien« ("General requirements for the competence of testing and calibration laboratories") standard.

The E-T-A test laboratory was accredited by the DAkkS ("Deutsche Akkreditierungsstelle - German Accreditation Authority, previously DATech) for the performance of electrical and environmental tests on low voltage switchgear in 1991. Therefore, the E-T-A test laboratory is officially qualified to test circuit breakers and similar devices both internal and external devices - for conformity with international, European and North American standards. These test results are used for an independent assessment of conformity with EU directives (EU Declaration of Conformity, CE marking, UKCA Declaration of Conformity).

APPROVALS

Many product approvals and conformity marks provide evidence of E-T-A's high quality solution standards. Our products are marked with internationally renowned certification marks, including e.g. VDE, TÜV (Germany), CSA (Canada), UL (USA), CCC (China), KC (Korea). For details on individual devices please see the data sheets.




































AT A GLANCE

This product overview shows the essential technical data for our products. You can find further and more detailed technical data sheets on our homepage: www.e-t-a.de/en.

SIDE-BY-SIDE MOUNTING

When several devices are mounted side by side and operated with the same continuous load, there may be a mutual thermal influence. This influence is similar to an increased ambient temperature, depending on the rated current, the number of devices, the distance between them and the ventilation. When mounted side by side, the devices can only carry up to 80 % of their rated current or a correspondingly higher dimensioning is required!

Please ask for the max. permissible current in your planned side-by-side application.

TYPICAL APPLICATIONS INDUCTIVE AND RESISTIVE

Every circuit typically has a certain inductance which will intensify arcs. In order to ensure practical relevance, the test specifications of IEC/EN 60934, for example, allow testing with a resistive or with an inductive load.

As our devices were tested for both load types, our technical data show different values (e.g. for typical life) for inductive (cos $\square \approx 0.6$, L/R ≈ 2.5 ms) and resistive loads (cos $\square \approx 1.0$, L/R ≈ 0 ms).

TEMPERATURE BEHAVIOUR

The typical time/current characteristics normally relate to an ambient temperature of 23 °C. Thermal and thermal-magnetic circuit breakers are, except for very few versions, not temperature compensated and are therefore an exact image of the load to be protected. Their operational behaviour depends on the ambient temperatures.

Trip times of thermal devices are faster with higher temperatures and slower with lower temperatures. In order to avoid premature or delayed disconnection with circuit breakers that are constantly used at high or low ambient temperatures, the rated current of the circuit breaker must be multiplied with a certain correction factor:

AMBIENT TEMPERA- TURE [°C]		TEMPERATURE FACTOR (Indicative values)
°C	°F	
-20		0.76
-10	+14	0.84
0	+32	0.92
+23	+73.4	1.00
+40	+104	1.08
+50	+122	1.16
+60	+140	1.24

Example: $I_N = 10$ A at 50 °C means 10 A x 1.16 = 11.6 A. In this example, a circuit breaker with a 12 A current rating is recommended.



BASIC INFORMATION ON CIRCUIT BREAKER TYPES:

THERMAL CIRCUIT BREAKERS (TO)

The trip time of thermal circuit breakers depends on the level/duration of the overload current. The higher the overcurrent, the faster the bimetal will reach the specified trip temperature. In the event of a low overload it will take longer until the required disconnection of potentials takes place. Thermal circuit breakers are recommended for all applications where an overload is expected. They are the perfect solution for loads such as motors, magnetic valves electrical systems and low voltage lines.

THERMAL-MAGNETIC CIRCUIT BREAKERS (TM)

The protective function is achieved by combining temperature and magnetic

force. The thermal element of the circuit breakers provides protection in the event of an overload with a delayed trip characteristic. The magnetic part responds without delay to high overload and short circuit currents and disconnects the faulty circuit within only a few milliseconds. These circuit breakers are perfectly suitable for information and telecommunication technology, process control and similar applications requiring precise functioning even in the event of an overload or a short circuit.

MAGNETIC CIRCUIT BREAKERS (MO)

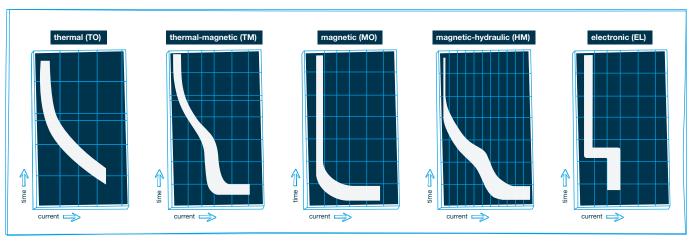
In the event of a short circuit, they disconnect the faulty circuit nearly without delay. The magnetic system of the circuit breaker is the trip element. As tripping depends on the

time curve of the magnetic force and thus also on the magnetic field, the trip limit is influenced by the shape of the current characteristic (AC/DC). Magnetic circuit breakers are largely insensitive to temperature fluctuations. This operating principle is ideally suited to protect any application with a higher risk of short circuit.

HYDRAULIC-MAGNETIC CIRCUIT BREAKERS (HM)

The protective function of this circuit breaker is achieved by combining hydraulic and magnetic force. A wide range of performance characteristics is available in single, double and three pole configurations. The magnetic part responds without delay to high overload and short circuit currents and disconnects the faulty circuit within only a few milliseconds.

TYPICAL TIME/CURRENT CHARACTERISTIC CURVES





ELECTRONIC OVERCURRENT PROTECTION (EL)

With electronic overcurrent protection the load current is measured with an integral current sensor. In the event of an overload, the circuit will be interrupted after approx. 5 seconds even with cable attenuation. In the event of a short circuit in the load circuit, the overcurrent will be limited electrically and then disconnected. This will prevent a voltage dip in the power supply. An electronic circuit breaker will also physically isolate the load circuit in the event of an overcurrent.

Electronic protection is suitable for DC 24 V circuits in automation and process control (PLCs, sensors, bus modules, actuators etc.) or for communication systems (minus DC 48 V).

OPERATIONAL METHODS OF CIRCUIT BREAKERS FOR EQUIPMENT PROTECTION (ACCORDING TO EN 60934)

R-Type: manual reset

M-type: with manual release but

not intended for frequent use as a switch (for service

purposes)

S type: manual reset and manual

OFF switch
(ON/OFF switch)

J type: automatic disconnection and

auto reset

SNAP-ACTION MECHANISM

The snap-action mechanism used in many E-T-A products ensures that the contact closing speed is independent of the operating speed of the actuator (push button, rocker, toggle etc.), when moved in ON switching direction. The moving contact is retained until the actuator causes a defined force to act in the closing direction of the contacts. Once this force is exceeded, the mechanical retention is overcome allowing the contacts to snap into closed position (tease-free mechanism). The closing speed is dependent on the built-up closing force. Snap action mechanisms eliminate contact welding upon switching onto sustained short circuits and minimise the risk of contact wear for the entire typical life of the circuit breaker.

TRIP-FREE MECHANISM

Reliable switching behaviour of E-T-A circuit breakers is ensured by a trip-free mechanism independent of external influences. The circuit breaker trips reliably in the event of an overcurrent, even when the actuator (push button, toggle or rocker) is blocked.

AUXILIARY CONTACTS

Some circuit breakers of our portfolio are equipped with auxiliary contacts.

The physically isolated contacts are used to initiate alarm and sequential switching or to indicate the main contact position.

TYPICAL INTERNAL RESISTANCE VALUES

The internal resistance values shown are typical values for new devices. They can change depending on storage, typical life or overcurrent. Deviating internal resistance values do not affect the protective function of the circuit breaker.

ACCESSORIES FOR CIRCUIT BREAKERS, CIRCUIT PROTEC-TORS AND SYSTEM SOLUTIONS

E-T-A offers a comprehensive range of accessories completing our product portfolio, including add-on modules for the undervoltage release or auxiliary contact functions as well as water splash covers, terminal blocks, sockets, busbars, covers, retaining clips, jumpers and many more. For detailed information please refer to the individual technical data sheets of our products, under the "Accessories" section. For further details on our products please visit www.e-t-a.de.



GROUP	EQUIPMENT	TRANSPORTATION	AUTOMATION
GROUP 1			
Thermal circuit breakers (TO)	Medical equipment, domestic appliances, professional tools, apparatus engineering, office equipment	Buses and trucks, passenger cars, construction machinery, agricultural machinery, specialty vehicles	In individual applications
Thermal-magnetic circuit breakers (TM)	In individual applications	In individual applications	Machine building industry, power engineering, plant construction, process control
Magnetic and hydraulic-mag- netic circuit breakers (MO/MH)	Medical equipment, apparatus engineering	Agricultural machinery, construction machinery, specialty vehicles	Power engineering
High performance circuit breakers	-	Aerospace, specialty vehicles, rail vehicles, construction machinery	-
GROUP 2			
Electronic overcurrent protection DC	-	-	Power engineering, machine building industry, plant construction, process control
Electronic overcurrent protection AC	-	-	Machine building industry, process control
GROUP 3			
Solid state relays	-	Passenger cars, buses and trucks, construction machinery, agricultural machinery, specialty vehicles	-
Solid state relays / solid state remote power controllers (SSRPC)	-	-	Machine building industry, plant construction, power engineering
Power relays	-	Buses and trucks, construction machinery, agricultural machinery, specialty vehicles	-
High voltage contactor	-	Passenger cars, buses and trucks construction machinery agricultural machinery Specialty vehicles	
GROUPS 4 AND 5			
Standard power distribution systems and intelligent power distribution systems	In applications of all business fiel pages 62 ff.)	lds – both as standard systems and	l as customised solutions (see



Thermal circuit breakers

Applications: Circuit breakers with thermal trip ensure the best possible overload protection for electronic motors, transformers, magnetic valves, on-board electrical systems and low voltage lines.

Technology: The trip time of thermal circuit breakers and protectors depends on the level/duration of the overload current. A bimetal or hot wire is heated up through increasing current ratings until the defined trip time is reached. The device ensures real disconnection through physical isolation.

Thermal-magnetic circuit breakers

Applications: Thermal-magnetic circuit breakers offer ideal protection against overcurrent and short circuit. They can be particularly recommended for devices and plants in the information and telecommunications industry, in process control and similar applications requiring precise performance even in the event of overload or short circuit.

Technology: The combination of bimetal and magnetic coil in our thermal-magnetic circuit breakers and protectors ensures reliable protection. These devices feature real physical isolation. The bimetal provides delayed protection in the event of an overload. The magnetic coil responds to high overload and short circuit currents without delay and disconnects the faulty circuit within only a few milliseconds.

Magnetic and hydraulic-magnetic circuit breakers

Applications: Magnetic and hydraulic-magnetic circuit breakers are ideally suitable to protect printed circuit boards and semi-conductors against overcurrent and short circuit and are qualified for use in the telecommunications industry.

Technology: Circuit breakers and protectors with magnetic or hydraulic-magnetic trip are extremely fast and ensure genuine physical isolation. In the event of a short circuit, but also in the event of smaller overloads, the magnetic trip mechanism will disconnect the faulty circuit nearly without any delay. In the overload range, the hydraulic-magnetic trip offers an intended delay.

High performance circuit breakers

Applications: E-T-A high performance circuit breakers are the perfect choice for overcurrent and short circuit protection in vehicles and aerospace and they serve as alternative for MCBs in process, measuring and control technology.

Technology: High performance circuit breakers feature a thermal or thermal-magnetic trip with a particularly high

rupture capacity. Isolation switches and battery master switches are based on the thermal-magnetic trip principle. The thermal part of the circuit breakers protects loads with a time delay in the event of an overload. The magnetic part responds without delay to high overload and short circuit currents and disconnects the faulty circuit within only a few milliseconds. All our high performance switches of this category offer genuine physical isolation.

Power entry modules

Applications: E-T-A power entry modules with integral circuit breakers are the best choice when systematic component reduction is a decisive success factor for a cost-saving design. They are used in medical equipment, machine construction, household appliances and garden tools, professional tools and audio equipment.

Technology: E-T-A power entry modules include up to five functions in a single component: a C14/C20 appliance inlet, a resettable overcurrent protection, an ON/OFF switch, a line filter and optionally an undervoltage release, remote trip or auxiliary switch. Unlike standard plug-in modules with fuses, E-T-A power entry modules include a resettable circuit breaker.







Description

Single pole, resettable thermal circuit breakers in a miniaturised design with different mounting methods. Positively tripfree and snap action mechanisms ensure a reliable switching behaviour. The 106 version is also available combined with the XR38 power entry module.

For higher current ratings in a similar design please see type 1140.

Typical applications:

- Medical equipment Household appliances and garden tools
- Professional tools
 Industrial kitchenware
- Office equipment Apparatus engineering

Description

Single pole thermal circuit breaker/switch combinations. Also available as reset version. Fast and space-saving vertical mounting through snap-in mounting into the housing cut-out. Reliable and resettable solution perfectly suitable to replace fuses. Positively trip-free and snap action mechanisms ensure a reliable switching behaviour.

- Household appliances and garden tools
- Industrial kitchenware
- Office equipment
- Equipment control

THERMAL CIRCUIT BREAKERS

A modern classic for a wealth of applications

The trip time of thermal circuit breakers depends on the level/duration of the overload current. A bimetal or hot wire is heated up through increasing current ratings until the defined trip time is reached.

Circuit breakers with thermal trip characteristics are suitable for load protection such as motors, transformers, on-board electrical systems, magnetic valves and low voltage lines.

Characteristic features

A powerful snap action mechanism ensures that the closing speed of the contacts is independent from the actuating speed. This increases the typical life of the devices.

Thanks to the so-called trip-free mechanism, tripping is guaranteed even if the actuator is blocked. The devices will always trip reliably, independent of external influences.

Auxiliary contacts are optionally available. They provide various functions, such as alarms and other signalisation functions.

Temperature behaviour

The time/current characteristics are related to an ambient temperature of +23 °C. The trip times are shorter at higher ambient temperatures and longer at lower temperatures. In order to eliminate nuisance tripping with circuit breakers that are constantly used at high or low ambient temperatures, please multiply the rated current of the circuit breaker with a temperature factor (see Technical Information chapter).

Test certificates

Our thermal circuit breakers meet the specifications of the VDE and the EN 60934 (IEC 60934) circuit breaker standard as well as many international and country- or user-specific standards.

For detailed information please refer to the respective data sheet.

Technical data

Rated voltage AC 240 V/DC 48 V

UL/CSA: AC 250 V

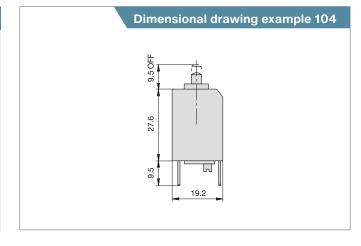
Rated current 0.05 A ... 10 A

Interrupting capacity I_{co} 0.05 ... 8 A 6 x I_{N} (AC)

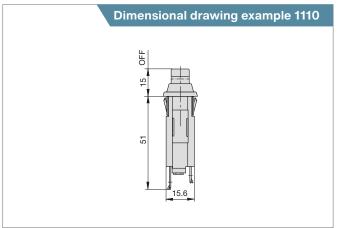
0.05 ... 10 A 6 x I_N (DC)

Ambient temperature -20 ... +60 °C

More information www.e-t-a.de/e001



Technical data AC 250 V/DC 50 V Rated voltage UL/CSA: DC 50 V 0.05 A ... 16 A Rated current AC 250 V: 0.05 ... 10 A: 8 x I_N Interrupting capacity I DC 50 V: 0.05 ... 6 A: 10 x I_N 7 ... 16 A: 130 A DC 28 V: 7 ... 10 A: 200 A **Ambient temperature** -20 ... +60 °C More information www.e-t-a.de/e001



Circuit breakers and circuit protectors





1170/1176

Description

Single pole, resettable thermal circuit breakers in a miniaturised design with different mounting methods. Positively tripfree and snap action mechanisms ensure a reliable switching behaviour. The 1140-G version is also available combined with the XR38 power entry module.

For smaller current ratings please see 104, 105, 106 devices.

Typical applications:

- Medical equipment Lighting technology
- Professional tools Household appliances and garden tools
- Office equipment Equipment control

Description

Double pole, resettable circuit breaker in miniaturised design, one pole thermally protected. Convenient threadneck mounting. Positively trip-free and snap action mechanisms ensure a reliable switching behaviour. The 1140-G15 version is also available combined with the XR38 power entry module.

Typical applications:

- Medical equipment
 Lighting technology
- Household appliances
- and garden tools Professional tools
- Office equipment Apparatus engineering

Description

Thermal automotive circuit breaker. In the event of an overload, one contact opens and limits the overcurrent to protect the load. A voltage actuated holding coil ensures that the contacts remain open, preventing an automatic reset. The circuit breaker automatically resets when the supply voltage is switched off for a short time. Particularly suitable for installation in inaccessible locations.

Typical applications:

Passenger cars

Description

Compact, single pole thermal circuit breaker with colour coded manual release. Positively trip-free and snap action mechanisms ensure a a reliable switching behaviour. Plug-in type for standard automotive fuse blocks. The 1176 version is especially designed for the automotive industry (rated current and trip curves correspond to the blade fuse series), 1170 special version with retaining clips for the use in challenging environmental conditions.

- Buses and trucks Construction
- Construction machinery
- Agricultural machinery Specialty vehicles Rail vehicles



Technical data

Rated voltage AC 240 V/DC 48 V

UL/CSA: AC 250 V UL/CSA: DC 50 V

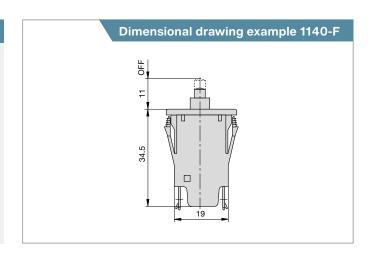
Rated current 3.5 A ... 16 A

Interrupting capacity I_{cn} 3.5 ... 8 A: 8 x I_N

9 ... 16 A: 120 A

Ambient temperature -20 ... +60 °C

More information www.e-t-a.de/e001



Technical data

Rated voltage AC 240 V/DC 48 V

UL/CSA: AC 250 V UL/CSA: DC 50 V

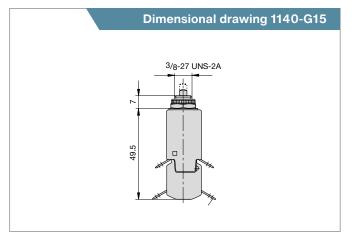
Rated current 0.05 A ... 16 A

Interrupting capacity I_{cn} 0.05 ... 3 A: 6 x I_{N}

3.5 ... 8 A: 8 x I_N 9 ... 16 A: 120 A

Ambient temperature -20 ... +60 °C

More information www.e-t-a.de/e002



Technical data

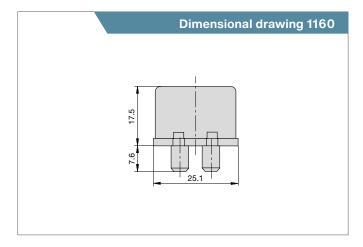
Rated voltage DC 12 V

Rated current 12 A ... 30 A

Interrupting capacity I_{cn} 200 A, L/R = 2.5 ms

Ambient temperature -30 ... +60 °C

More information www.e-t-a.de/e001



Technical data

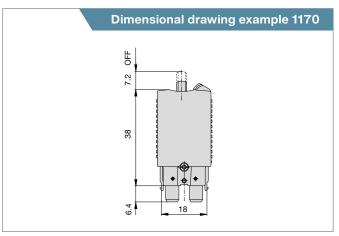
Rated voltage DC 12 V, DC 24 V, DC 48 V

Rated current between 3 A ... 25 A

Interrupting capacity I_{cn} 400 A

Ambient temperature -40 ... +85 °C

More information www.e-t-a.de/e012





Description

Miniaturised, single pole thermal circuit breaker optionally with switching function (push-push actuation). Positively tripfree and snap action mechanisms ensure a reliable switching behaviour. Blade terminals fit into sockets for rail mounting.

Typical applications:

- Machine building industry
- Plant engineering
- Process control
- Power engineering




Description

Single pole thermal circuit breaker-/switch combinations. Time-saving snap-in mounting. Very fast trip characteristic through specific trip mechanism, low temperature sensitivity. Illumination of the rocker actuator is also available. Positively trip-free and snap action mechanisms ensure a reliable switching behaviour.

Typical applications:

- Medical equipment
- Lighting engineering
- Household appliances and garden tools
- Equipment control



Description

Single pole, resettable thermal circuit breakers in a miniaturised design with different mounting methods. Very fast trip characteristic through a specific trip mechanism, low temperature sensitivity. Positively trip-free and snap action mechanisms ensure a reliable switching behaviour.

Typical applications:

- Medical equipment
- Lighting engineering
- Household appliances and garden tools
- Equipment control



Description

Single pole thermal automotive circuit breaker in a miniaturised design, colour coded housing caps or manual release buttons are optionally available. Blade terminals fit into standard automotive fuse blocks according to ISO 8820 part 3, type C.

Version 1616 is available especially for the automotive industry (current ratings correspond to those of blade fuses). Meets the SAE J553 or ISO 10924 requirements.

- Buses and trucks
- Construction machinery
- Passenger cars
- Agricultural machinery
- Specialty vehicles



Technical data

AC 250 V/DC 65 V Rated voltage

UL, UL Canada: DC 72 V

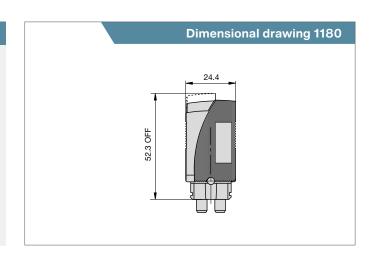
Rated current of 0.1 A ... 10 A

 $0.1 \dots 5 \text{ A } 6 \times \text{I}_{\text{N}} \text{ AC } 250 \text{ V}, \text{ DC } 65 \text{ V}$ Interrupting capacity I capacity

 $6 \dots 10 \text{ A } 8 \times \text{I}_{\text{N}}^{\text{A}} \text{AC } 250 \text{ V}, \text{DC } 65 \text{ V}$ $0.1...0.7 \text{ A } 25 \times I_N \text{ DC } 30 \text{ V}$ 0.8...6 A 10 x I_N DC 30 V 7...10 A 20 x I_N DC 30 V

Ambient temperature -20 ... +60 °C

More information www.e-t-a.de/e004



Technical data

Rated voltage AC 240 V/DC 28 V

UL/CSA: AC 250 V/DC 50 V

UL: DC 60 V

Rated current of 0.63 A ... 10 A

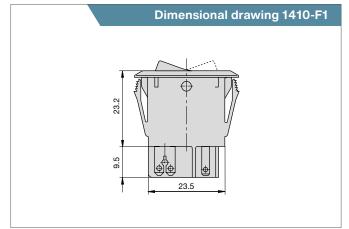
0.63 ... 2 A: 12 x I_N Interrupting capacity I ...

 $2.5 \dots 8 A: 8 \times I_N \stackrel{\sim}{AC}$, max. 50 A

10 A: 6 x I_N AC 3.15 ... 10 A: 10 x I_N DC

Ambient temperature -20 ... +70 °C

More information www.e-t-a.de/e005



Technical data

Rated voltage AC 240 V/DC 28 V

(DC 50 V upon request) UL/CSA: AC 250 V/DC 50 V

of 0.63 A ... 10 A Rated currnet

Interrupting capacity I 0.63 ... 2 A: 12 x I

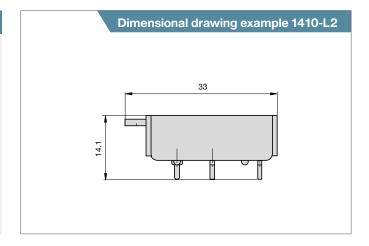
 $2.5 \dots 8 \text{ A: } 8 \times \text{I}_{\text{\tiny N}} \text{ AC, max. } 50 \text{ A}$

10 A: 6 x I_N AC

3.15 ... 10 A: 10 x I_N DC

Ambient temperature -20 ... +70 °C

More information www.e-t-a.de/e001



Technical data

Rated voltage DC 12 V (1610/1616-92)

DC 24 V (1610/1616-21/-H2)

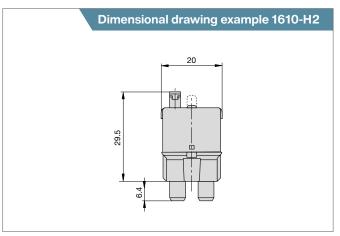
Rated current of 5 A ... 40 A

> = 3 break operations at 150 Interrupting capacity I_{cn}

> = 1 break operation at 2 000 A

Ambient temperature -40 ... +85 °C

More information www.e-t-a.de/e001











Description

Miniaturised, single pole, thermal circuit breaker for automotive applications. Designed for fuse blocks according to ISO 8820-3, F type. Product is available with automatic reset (for DC 12 V only) and hold-open function. The circuit breaker will reset after the load is removed. Current ratings of the 1616 version correspond to those of blade fuses. Meets the SAE J553 or ISO 10924 requirements.

Typical applications:

- Buses and trucks
- Construction machinery
- Passenger cars
- Specialty vehicles
- Agricultural machinery

Description

Single pole, resettable thermal circuit breakers, cost-optimised design. Various mounting methods. Reliable switching behaviour through trip-free and snap-action mechanisms.

Typical applications:

- Medical equipment
- Household appliances and garden tools
- Professional tools
- Equipment control

Description

Single to three pole thermal circuit breaker-/switch combinations. Time-saving snap-in mounting. Rocker or push button actuation. Optionally with illumination, water splash/dust protection and add-on modules e.g. undervoltage release module. Reliable switching behaviour through trip-free mechanism. The 3120 version is also available combined with the X3120 power entry module. For a thermal-magnetic design please see 3120-N...-M.

Typical applications:

- Medical equipment
 Office equipment
- Industrial kitchenware Professional tools
- Equipment control
 Domestic appliances and garden tools

Description

Single to three pole thermal circuit breaker-/switch combinations. Time-saving snap-in mounting. Rocker or push button actuation. Optionally available with illumination and splash water/dust protection cover. Reliable switching behaviour through trip-free mechanism. The 3130 version is also available combined with the X3130 power entry module.

- Medical equipment
 Office equipment
- Professional tools
 Equipment control
- Domestic appliances and garden tools
- Industrial kitchenware



Technical data

Rated voltage DC 12 V (1620/1626-1/-2)

DC 24 V (1620/1626-3)

Rated current of 5 A ... 30 A DC 12 V

of 5 A ... 25 A DC 24 V

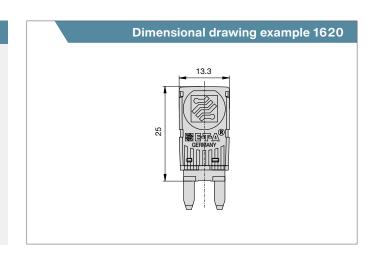
Interrupting capacity $I_{cn} \ge 3$ break operations at 150 A

or

≥ 1 break operation at 2 000 A

Ambient temperature -40 ... +85 °C

More information www.e-t-a.de/e001



Technical data

Rated voltage AC 240 V

DC 28 V UL: DC 60 V

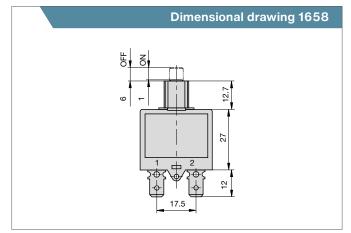
Rated current of 5 A ... 30 A

Interrupting capacity I_m 5 ... 7 A: 180 A

8 ... 30 A: 200 A

Ambient temperature -20 ... +60 °C

More information www.e-t-a.de/e006



Technical data

Rated voltage AC 240 V (AC 415 V upon

request)/DC 50 V UL/CSA: AC 250 V

Rated current of 0.1 A ... 20 A

(up to 30A upon request for

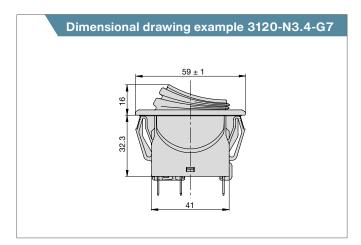
single pole units)

Interrupting capacity I_{cn} 0.1 ... 2 A: 10 times rated current

2.5 ... 20 A: 200 A 1-pole 2.5 ... 20 A: 300 A 2-pole

Ambient temperature -30 ... +60 °C

More information www.e-t-a.de/e016



Technical data

Rated voltage AC 240 V (AC 415 V upon

request)/DC 50 V UL/CSA: AC 250 V

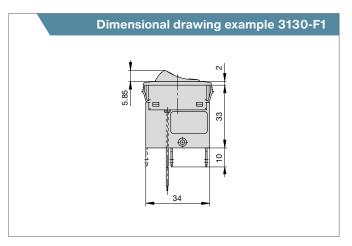
Rated current of 0.1 A ... 20 A

Interrupting capacity I_{cn} 0.1 ... 2 A: 10 times rated current

2.5 ... 20 A: 200 A 1-pole 2.5 ... 16 A: 300 A 2-pole

Ambient temperature -30 ... +60 °C

More information www.e-t-a.de/e017



Circuit breakers and circuit protectors



Description

Single pole thermal circuit breaker-/switch combinations. Time-saving snap-in mounting, high degree of protection (IP66). Optionally available with illumination Wide range of rocker markings. Also available as a three-position switch. Reliable switching behaviour through trip-free mechanism.

Typical applications:

- Equipment control
- Construction machinery
- Specialty vehicles
- Leisure boats
- Work boats
- Recreational vehicles
- Agricultural machinery



Description

Three-pole thermal circuit breaker-/switch combination with push button actuation. Time-saving snap-in mounting, high degree of protection (IP66). Add-on modules optionally available, e.g. undervoltage release module. Reliable switching behaviour through trip-free mechanism.

Typical applications:

- Household appliances and garden tools
- Professional tools



Description

Single pole, resettable thermal circuit breaker with high current ratings. Convenient threadneck mounting. Reliable switching behaviour through trip-free and snap action mechanisms.

Typical applications:

- Professional tools
- Equipment control
- Construction machinery
- Agricultural machinery
- Specialty vehicles



Description

Single pole, resettable, thermal circuit breaker. Also available as push-push version, i.e. with manual switch-off option, upon request. Positively trip-free and snap action mechanisms ensure a reliable switching behaviour. The 2-5700 version is also available combined with the XR38 power entry module.

- Household appliances and garden tools
- Equipment control
- Construction machinery
- Agricultural machinery
- Specialty vehicles



Technical data

Rated voltage AC 240 V/DC 28 V

Rated current of 0.1 A ... 20 A

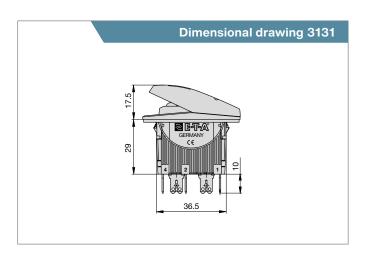
Interrupting capacity I_{en} 0.1 ... 2 A: 10 x I_N

2.5 ... 20 A, 200 A

Ambient temperature -20 ... +60 °C

More information www.e-t-a.de/e018 (3131-A)

www.e-t-a.de/e019 (3131-B)



Technical data

Rated voltage 3 AC 415 V

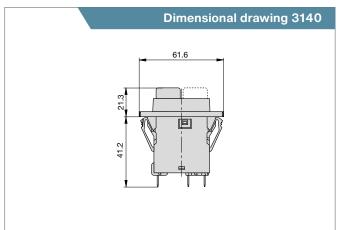
Rated current of 0.1 A ... 16 A

Interrupting capacity I_{en} 0.1 ... 2 A: 10 x I_N

2.5 ... 16 A: 150 A

Ambient temperature -30 ... +60 °C

More information www.e-t-a.de/e007



Technical data

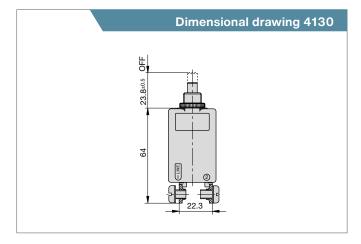
Rated voltage AC 240 V/DC 50 V

Rated current of 20 A ... 70 A

Interrupting capacity I_{cn} 800 A

Ambient temperature -30 ... +60 °C

More information www.e-t-a.de/e008



Technical data

Rated voltage AC 250 V/DC 28 V

UL/CSA: DC 50 V

Rated current of 0.05 A ... 25 A

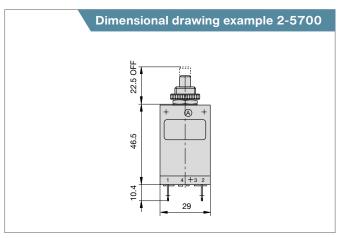
Interrupting capacity I_{cn} 0.05 ... 2.5 A: 8 times rated current

3 ... 5 A: 20 times rated current 6 ... 12 A: 200 A, higher rupture capacity upon request

13 ... 25 A: 300 A

Ambient temperature -20 ... +60 °C

More information www.e-t-a.de/e001







Description

Single pole thermal-magnetic circuit breaker with manual release button and DIN rail mounting. A positively trip-free and snap action mechanisms ensure a reliable switching behaviour. The very compact device is perfectly suited for basic applications without auxiliary contact.

Typical applications:

- Machine building industry
- Plant engineering



Description

Single and multipole thermal-magnetic circuit breakers with toggle actuation, socket or front panel mounting, positively trip-free mechanism, different characteristic curves and all-pole tripping. Optionally available with auxiliary contacts and intermediate positions. Also suitable for power distribution systems.

- Machine building industry
- Plant engineering
- Process control
- Power engineering

THERMAL-MAGNETIC CIRCUIT BREAKERS

Precise performance for tailor-made protection

The protective function of thermal-magnetic circuit breakers is provided by a combination of bimetal and magnetic coil. The thermal element provides delayed protection in the event of an overload. The magnetic part responds without delay to high overload and short circuit currents and disconnects the faulty circuit within only a few milliseconds. These circuit breakers are perfectly suitable for information and telecommunication technology, process control and similar applications requiring reliable functioning in the event of an overload or a short circuit.

Characteristic features

- Overload ON/OFF switching
- A (positively) trip-free mechanism independent of external influences. The protective function will trip independently of external influences, even if the actuator is blocked.
- Standard devices are optionally equipped with up to two physically isolated auxiliary contacts. They offer various signalisation and alarm functions.

Temperature behaviour

• The time/current characteristics are related to an ambient temperature of +23 °C. In the event of an overload, the trip times are shorter at higher ambient temperatures and longer at lower ambient temperatures. In order to eliminate nuisance tripping, please multiply the rated current of the circuit breaker with a temperature factor (see Technical Information chapter).

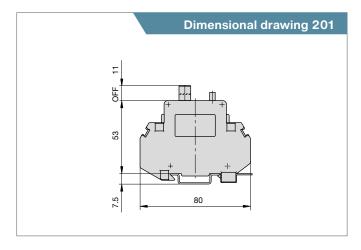
Time/current characteristics

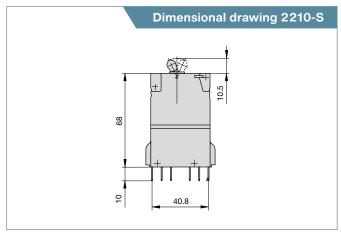
The magnetic trip currents normally refer to AC current.
 In case of DC supplies, the magnetic trip currents are 1.2 times higher.

Approvals

Thermal-magnetic circuit breakers meet the specifications of the VDE and the EN 60934 (IEC 60934) standard as well as many international, country- or user-specific standards. For detailed information please see the individual data sheets.

Technical data Rated voltage AC 240 V (50/60 Hz) / DC 65 V UL/CSA: AC 250 V UL/CSA: DC 80 V Rated current of 0.05 A ... 16 A Interrupting capacity I_{cn} 0.05 ... 0.8 A: self-limiting 1 ... 2 A: 200 A/2.5 ... 16 A: 400 A Ambient temperature -30 ... +60 °C More information www.e-t-a.de/e051





Circuit breakers and circuit protectors



Description

Single and multipole thermal-magnetic circuit breakers with toggle actuation, DIN rail mounting, positively trip-free mechanism, different characteristic curves and all-pole tripping. Optionally available with auxiliary contacts.

Typical applications:

- Machine building industry
- Plant engineering
- Process control
- Power engineering
- Rail technology



Description

Single pole thermal-magnetic circuit breaker with toggle actuation, designed for PCB mounting, trip-free mechanism, various trip curves and optionally with auxiliary contacts. Also suitable for power distribution systems.

Typical applications:

- Plant engineering
- Process control



Description

Single or double pole thermal-magnetic circuit breaker with slide actuation in a compact design, trip-free mechanism, various trip curves and optional auxiliary contacts.

Typical applications:

- Machine building industry Plant engineering
- Process control Power engineering
- Rail engineering Equipment control



Description

Circuit breaker/ON/OFF switch combination with rocker or push button, double pole (first pole: thermal-magnetically protected, second pole: thermally protected or unprotected), front panel mounting. The rocker or push button can optionally be supplied with illumination and with colours. Reliable switching behaviour through trip-free mechanism.

Typical applications:

Machine building industry



Technical data

Rated voltage 3 AC 433 V (50/60 Hz)

AC 250 V/DC 65 V (higher voltages upon request) UL/CSA: AC 277/480 V

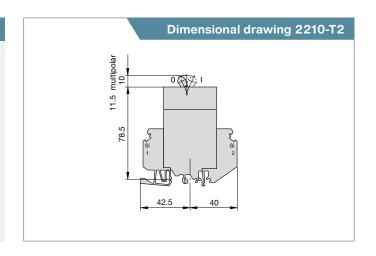
Rated current of 0.1 A ... 32 A

Interrupting capacity I_{cn} 0.1 ... 5 A: 400 A/6 ... 32 A: 800 A

0.1 ... 16 A: 2,500 A (at DC 32 V)

Ambient temperature -30 ... +60 °C

More information www.e-t-a.de/e053



Technical data

Rated voltage AC 250 V (50/60 Hz)

DC 50 V (higher

DC ratings upon request)

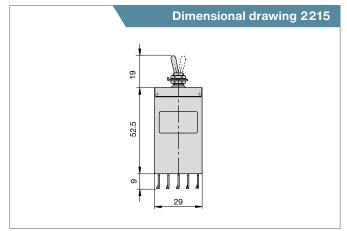
UL: DC 75 V

Rated current of 0.05 A ... 10 A

Interrupting capacity I_{cn} 300 A

Ambient temperature -30 ... +60 °C

More information www.e-t-a.de/e054



Technical data

Rated voltage AC 240 V (50/60 Hz)/DC 50 V

(single pole)/DC 80 V (double pole)

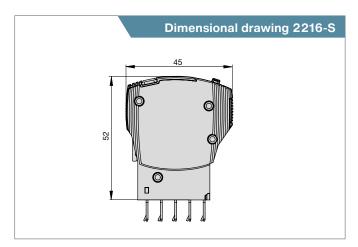
Rated current of 0.5 A ... 16 A

Interrupting capacity I Single pole: AC 240 V, 300 A/

DC 32 V, 1 500 A/DC 50 V, 600 A Double pole: AC 240 V, 400 A/ DC 32 V, 1 500 A/DC 80 V, 600 A

Ambient temperature -30 ... +60 °C

More information www.e-t-a.de/e055



Technical data

Rated voltage AC 240 V (50/60 Hz)/DC 50 V

Rated current of 0.1 A ... 16 A

Interrupting capacity I_{cn} single/double pole:

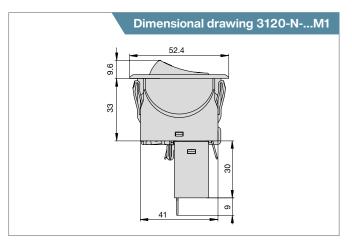
AC 240 V 0.1 ... 2 A: 100 x I_N

double pole:

AC 240 V 2.5 ... 16 A: 300 A

Ambient temperature -30 ... +60 °C

More information www.e-t-a.de/e058



Circuit breakers and circuit protectors





Description

Single pole thermal-magnetic circuit breakers, optionally with manual release button, auxiliary contacts and intermediate positions. Reliable switching behaviour through snap action and positively trip-free mechanisms. You can choose between different mounting methods, such as plug-in type versions with blade terminals (3600), threadneck mounting (3300/3400) or flange mounting (3500). Its low internal resistance makes the 3900 particularly suitable for low voltage applications.

Typical applications:

- Plant engineering
- Process control
- Power engineering

Description

Single pole and multipole thermal-magnetic miniature circuit breakers (MCBs) in accordance with EN 60947-2, UL 1077 and UL 489 for DIN rail mounting, with toggle actuation, visual status indication and high rupture capacity. Reliable switching behaviour through snap-action and positively tripfree mechanisms. A range of trip characteristics and add-on modules allow a great variety of applications.

- Plant engineering
- Machine building industry
- Power engineering
- Process control



Technical data

Rated voltage AC 240 V (50/60 Hz)

DC 65 V

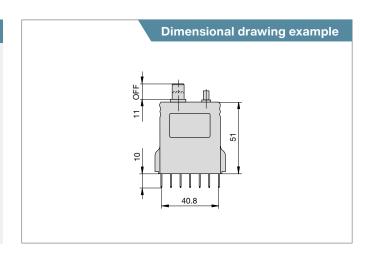
Rated current of 0.05 A ... 16 A

Interrupting capacity I_{ca} 0.05 ... 0.8 A: self-limiting

1 ... 2 A: 200 A 2.5 ... 16 A: 400 A

Ambient temperature -30 ... +60 °C

More information www.e-t-a.de/e050



Technical data

Rated voltage AC 480/277V; UL DC 60V;

IEC DC 80V

Rated current of 1 A ... 63 A

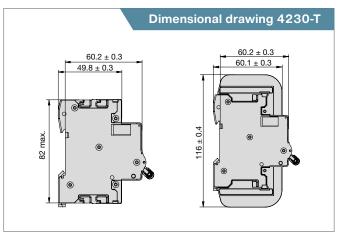
Interrupting capacity I_{cs} /I_{cu} to IEC/EN 60947-2

(Ics) DC 10,000 A to IEC/EN 60947-2 (Icu) AC/DC 10,000 A to UL 489 AC/DC 10,000 A

Ambient temperature -35 ... +70 °C

More information www.e-t-a.de/e057

www.e-t-a.de/e059







Description

Single pole, polarised circuit breaker with magnetic fast trip mechanism. An artless switching system ensures reliable disconnection even with the smallest overcurrents. Also suitable for impulse tripping. Compact design suitable for printed circuit board mounting. Low temperature sensitivity.

Typical applications:

- Power engineering
- Medical equipment
- Equipment control



Description

Single and multipole circuit breaker with magnetic or hydraulic-magnetic trip curve. Convenient threadneck panel or plug-in mounting, a range of trip characteristics and optionally with auxiliary contacts. ON/OFF switching through Push/ Pull actuation. The precise switching mechanism ensures reliable disconnection through an independent trip-free mechanism even with the smallest overcurrents. Low temperature sensitivity at rated load.

- Rail vehicles
- Construction machinery
- Agricultural machinery
- Specialty vehicles

MAGNETIC AND HYDRAULIC-MAGNETIC CIRCUIT BREAKERS

Fast protection – permanent safety

E-T-A's magnetic or hydraulic-magnetic circuit breakers have fast tripping curves. In the event of a short circuit, but even with small overloads, they disconnect the defective circuit almost without any delay through the magnetic trip mechanism or with an intended and defined delay through the hydraulic-magnetic trip. The individual data sheets provide all necessary details.

Characteristic features

- The trip element is the magnetic or hydraulic-magnetic system of the circuit breaker. Depending on this system, the trip current threshold can be higher or lower.
- Current peaks, e.g. caused by inrush currents, can cause nuisance tripping. Insensitivity against such current peaks can be achieved by selecting a model with a higher rated current. We will be happy to support you in making the right choice.

Temperature behaviour

Independent of the ambient temperature at rated load.

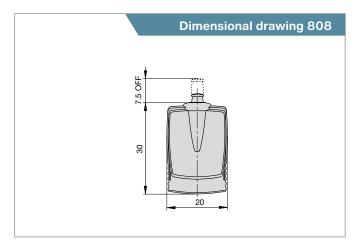
Test certificates

 The magnetic or hydraulic-magnetic circuit breakers meet the specifications of the VDE and the EN 60934 (IEC 60934) standard for circuit breakers for equipment protection as well as many international and country-specific or user-specific standards. For detailed information please see the individual data sheets.

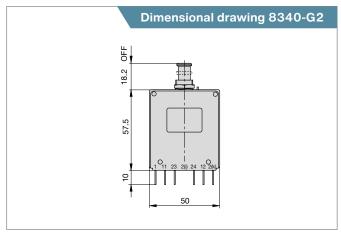
Optionally available:

- Auxiliary contacts: They offer various signalisation and alarm functions.
- Remote trip: This feature offers the option to physically disconnect the circuit via an impulse.
- Remote ON/OFF module: The circuit can be physically disconnected via an impulse and be switched on again.


Technical data	
Rated voltage	DC 24 V (other ratings upon request) UL/CSA: AC 120 V UL/CSA: DC 60 V
Rated current	between 0.01 A 5 A
Interrupting capacity I	100 A (o-o-o)
Ambient temperature	-30 +70 °C
More Information	www.e-t-a.de/e101



Technical data	
Rated voltage	3 AC 415 V AC 240 V (50/60 Hz) DC 80 V UL/CSA: AC 250 V
Rated current	between 0.02 A 50 A 1-pole (40 + 50 A DC only) between 0.02 A 30 A multipole
Interrupting capacity I _{cn}	$6 \times I_{N}$ at AC/4 x I_{N} at DC
Ambient temperature	-40 +85 °C
More Information	www.e-t-a.de/e102



Circuit breakers and circuit protectors



Description

Single and multipole circuit breaker with magnetic or hydraulic-magnetic trip curve. Toggle actuation, front panel mounting, various trip characteristics and optionally available with auxiliary contacts. The precise switching mechanism ensures reliable disconnection through an independent trip-free mechanism even with the smallest overcurrents. Low temperature sensitivity at rated load.

Typical applications:

- Telecommunications
- Datacom
- Rail vehicles



Description

Single and multipole circuit breaker with magnetic or hydraulic-magnetic trip curve. Toggle actuation, rail mounting, various trip characteristics and optionally available auxiliary contacts. The precise switching mechanism ensures reliable disconnection through an independent trip-free mechanism even with the smallest overcurrents. Low temperature sensitivity at rated load.

Typical applications:

- Specialty vehicles
- Car production
- Machine building industry



Description

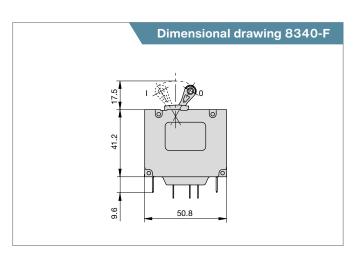
Single and multipole circuit breaker with magnetic or hydraulic-magnetic trip curve. Toggle actuation, front panel mounting, various trip characteristics and optionally available auxiliary contacts. The precise switching mechanism ensures reliable disconnection through an independent trip-free mechanism even with the smallest overcurrents. Low temperature sensitivity at rated load. Add-on module for auxiliary contacts, remote trip or remote control are optionally available.

- Telecommunications Datacom
- Rail vehicles Specialty vehicles

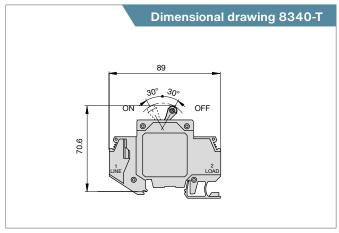


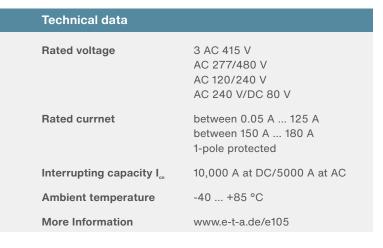
More Information

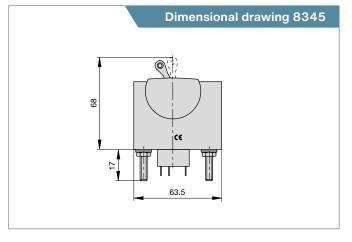
www.e-t-a.de/e103



Technical data Rated voltage 3 AC 415 V/AC 240 V (50/60 Hz) DC 80 V (higher DC ratings upon request) UL/CSA: 3 AC 250 V/AC 250 V Rated current between 0.02 A ... 50 A 1-pole (40 and 50 A only DC) between 0.02 A ... 30 A multipole Interrupting capacity I_{cn} $6 \times I_N$ at AC/4 $\times I_N$ at DC -40 ... +85 °C **Ambient temperature More Information** www.e-t-a.de/e104













Description

Single pole (410 version), double pole (520 version) or three-pole (530 version) thermal-magnetic high performance circuit breakers according to EN 60947 for various mounting methods, with toggle actuation and high rupture capacity. Positively trip-free and snap action mechanisms ensure a reliable switching behaviour. A range of trip characteristics, auxiliary contacts and remote control options allow a great variety of applications.

- Construction machinery

Typical applications:

- Rail vehicles
- Specialty vehicles

Description

Single pole thermal circuit breaker with threadneck mounting, push-pull actuation and high rupture capacity. Positively tripfree and snap action mechanisms ensure a reliable switching behaviour.

- Rail vehicles
- Construction machinery
- Agricultural machinery
- Specialty vehicles
- Aerospace

HIGH PERFORMANCE CIRCUIT BREAKER

Professional protection - unrivalled performance

E-T-A's high performance circuit breakers feature thermal or thermal-magnetic trip characteristics with an extremely high rupture capacity.

The thermal element of the circuit breakers provides protection in the event of an overload with a delayed trip characteristic. The magnetic element responds without time delay to high overload and short circuit currents. It disconnects the defective circuit within a few milliseconds.

Characteristic features

 Powerful snap action mechanism whose components connect the power system with the contact system to ensure reliable ON and OFF switching in the event of an overload

- The devices have a positively trip-free mechanism. The protective function is independent of external influences even if the push button or operating toggle is blocked.
- All devices are tracking resistant and flame retardant.
- Some modules are optionally available with auxiliary contacts. They offer various signalisation and alarm functions.

High performance circuit breakers are a perfect alternative for MCBs in measuring and control equipment, in vehicles (rail, road, water) and in aerospace technology (ground and air).

Rated voltage AC 240 V/3 AC 415 V DC 110 V

Technical data

Ambient temperature

Rated current between 10 A ... 125 A (EN 60947)

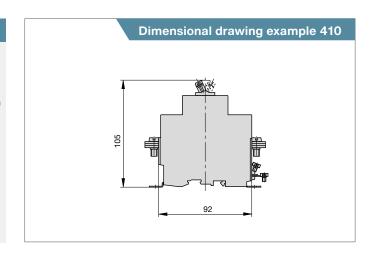
between 7 A ... 100A (EN 60898)

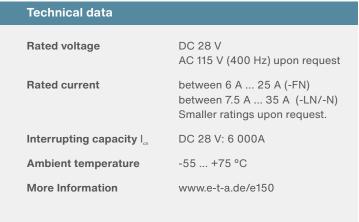
Interrupting capacity I_{cn} AC 240 V: 6 000 A

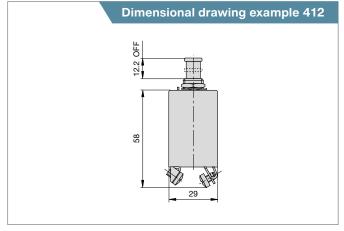
DC 110 V: 5 000 A -40 ... +60 °C

·

More Information www.e-t-a.de/e150







Circuit breakers and circuit protectors



Description

Single pole thermal-magnetic circuit breaker with toggle actuation and high rupture capacity. A positively trip-free snap action mechanism ensures a reliable switching behaviour. Various housing versions, trip characteristics, auxiliary contacts and remote control option allow a wealth of applications.

Typical applications:

- Rail vehicles
- Specialty vehicles



Description

Single pole thermal-magnetic high performance circuit breakers with socket mounting, manual release button, high rupture capacity and optionally auxiliary contacts and/or remote trip. A positively trip-free snap action mechanism ensures a reliable switching behaviour.

Typical applications:

- Construction machinery
- Specialty vehicles



Description

Single pole thermal-magnetic circuit breaker with threadneck mounting, push-pull operation, high rupture capacity and auxiliary contacts as an option. A positively trip-free snap action mechanism ensures a reliable switching behaviour.

Typical applications:

- Construction machinery
- Agricultural machinery
- Specialty vehicles
- Aerospace



Description

Single pole thermal circuit breaker with threadneck mounting, push-pull actuation, high rupture capacity and auxiliary contacts as an option. A positively trip-free snap action mechanism ensures a reliable switching behaviour.

- Construction machinery
- Agricultural machinery
- Specialty vehicles
- Aerospace



Technical data

Rated voltage DC 144 V

higher ratings upon request

Rated current between 40 A ... 240 A

higher ratings upon request

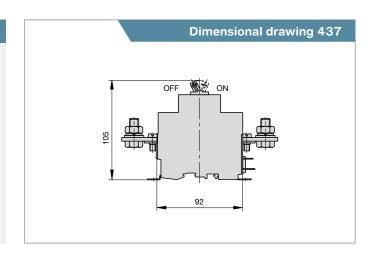
Interrupting capacity I_{cn} DC 180 V: 2,000 A, L/R = 0 ms

DC 28 V: 10,000 A, L/R = 0 ms DC 28 V: 7,500 A, L/R = 13 ms

DC 28 V. 7,300 A, L/H = 1

Ambient temperature -40 ... +60 °C

More Information www.e-t-a.de/e151



Technical data

Rated voltage DC 28 V

Rated current between 30 A ... 400 A: 446

type

between 100 A ... 400 A: 447

type

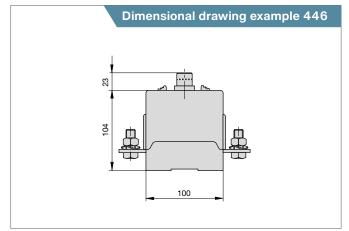
between 125 A ... 500 A: 449

type

Interrupting capacity I_{cn} 10 000 A

Ambient temperature -55 ... +75 °C

More Information www.e-t-a.de/e150



Technical data

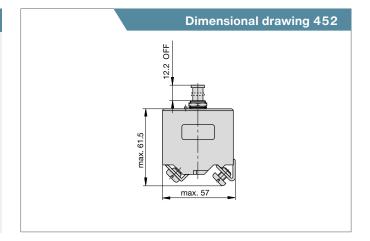
Rated voltage DC 28 V (UL: DC 72 V)

Rated current between 50 A ... 100 A

Interrupting capacity I_{cn} 6 000A

Ambient temperature -55 ... +75 °C

More Information www.e-t-a.de/e152



Technical data

Rated voltage AC 115 V (400 Hz)

DC 28 V

AC 230 V (50/60 Hz) upon request

Rated current between 0.1 A ... 50 A

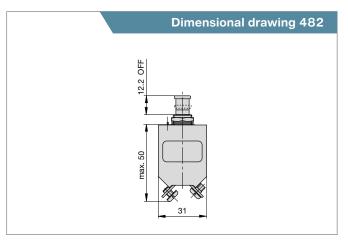
Interrupting capacity I_{cn} 0.1 ... 2.5 A: 15 x I_{N}

3 ... 3.5 A: 250 A DC/150 A AC

4 ... 7 A: 500 A

7.5 ... 50 A: 6,000 A DC/1,000 A AC

Ambient temperature -55 ... +75 °C



Circuit breakers and circuit protectors



Description

Single pole or three-pole thermal circuit breaker with threadneck mounting, push-pull operation, temperature compensation, high rupture capacity and optional auxiliary contacts. Positively trip-free and snap action mechanisms ensure a reliable switching behaviour. The special design is suitable for the most demanding applications.

Typical applications:

Aerospace



Description

Single pole thermal circuit breaker with threadneck mounting, push-pull operation, temperature compensation, high rupture capacity and optional auxiliary contacts. Reliable switching behaviour through trip-free mechanism. The special design is suitable for the most demanding applications.

Typical applications:

- Aerospace



Description

Single pole or three-pole thermal circuit breaker with threadneck mounting, push-pull operation, temperature compensation, high rupture capacity and optional auxiliary contacts. Reliable switching behaviour through trip-free mechanism. The special design is suitable for the most demanding applications.

Typical applications:

- Aerospace



Description

Single pole magnetic control switch with threadneck or flange mounting, push-pull actuation and extremely low trip current. Push button marking either with marking insert (pluggable and exchangeable) or with adhesive labels. Blade terminals, screw terminals or wire wrap terminals.

Typical applications:

- Aerospace (simulators)



Technical data

Rated voltage AC 115 V (400 Hz) (483)

3 AC 200 V (400 Hz)/DC 28 V (583)

Rated current between 1 A ... 35 A (483)

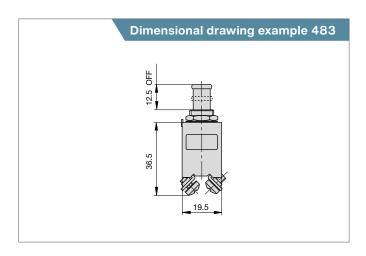
between 1 A ... 30 A (583)

Interrupting capacity I_{co} AC 115 V (400 Hz) <= 4 A:

1,000 A/5 A: 2 000 A/7.5 ... 35 A: 2,500 A/DC 28 V: 1 ... 25 A: 6,000 A/30 + 35 A: 4,000 A

Ambient temperature -55 ... +125 °C

More Information www.e-t-a.de/e150



Technical data

Rated voltage AC 115 V (400 Hz)

DC 28 V

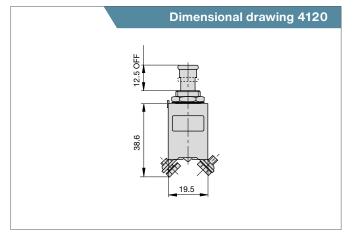
Rated current between 1 A ... 25 A

Interrupting capacity I_{on} AC 115 V (400 Hz) 1 ... 4 A:

1 000 A/5 ... 25 A: 2 000 A DC 28 V: 1 ... 25 A: 6 000 A

Ambient temperature -55 ... +125 °C

More Information www.e-t-a.de/e155



Technical data

Rated voltage AC 115 V (400 Hz)

DC 28 V

Rated current between 20 A ... 50 A

Interrupting capacity I_{cn} AC 115 V (400 Hz) 1,500 A

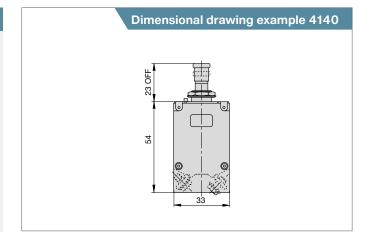
(4140)

DC 28 V: 4,000 A (4140) AC 200 V (400 Hz): 2,000 A

(5140)

Ambient temperature -55 ... +125 °C

More Information www.e-t-a.de/e150



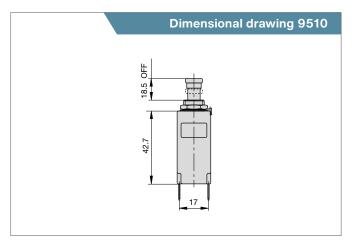
Technical data

Rated voltage DC 24 V

DC 28 V

Rated current between 0.5 ... 150 A

Ambient temperature -30 ... +60 °C









The X3120 A/B is very space-saving as it combines up to 5 functions within a single component: a C14/C20 appliance inlet, an ON/OFF switch, a resettable overcurrent protection, a line filter and optionally an undervoltage release/remote release/auxiliary switch.

The X3130 combines three functions within a single component: a C14 appliance inlet, a rocker switch and a resettable overcurrent protection.

Typical applications:

- Medical equipment
- Professional audio devices
- Laboratory equipment
- 3D printers

Description

The XR38 power entry module for 3/8" threadneck circuit breakers (e.g. 106 or 2-5700) combines up to three functions within a single component: a C14 appliance inlet, a resettable overcurrent protection and a line filter.

- Medical equipment
- Laboratory equipment
- Professional kitchen tools
- 3D printers

POWER ENTRY MODULES

with integral circuit breakers

Systematic reduction of components is a key success factor for a cost-saving design. And what is more: Less components increase the overall reliability and additional space-savings.

Characteristic features

- Resettable circuit breaker: The XR38 power entry modules combine a C14 appliance inlet and an E-T-A single or double pole resettable circuit breaker within a single component. These modules are highly recommendable for applications where the ON/OFF switch (power switch) cannot be mounted in close proximity to the power entry module.
- Circuit breaker/switch combinations: The 3120/3130 overcurrent circuit breaker also serves as an ON/OFF

- switch for equipment and machinery. For the actuator, you can choose between rocker switches in many different colours and with different markings or with illumination upon request.
- Circuit breakers and line filters: The X3120 and XR38
 power entry modules are optionally available with
 line filters. Standard versions for general industrial
 applications are available as well as medical line filters
 without Y-capacitors.

Approvals

The power entry module components are certified according to the specifications of the VDE, TÜV, UL and CSA. For detailed information please see the individual data sheets.

Technical data

Rated voltage AC 250 V

Rated current X3120-A with C14: 10 A (IEC/EN)

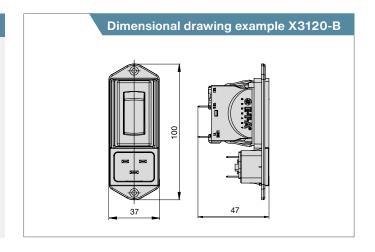
X3120-B with C20: 16 A (IEC/EN) X3130 with C14: 10 A (IEC/EN)

Ambient temperature -30 ... +60 °C (X3120)

-25 ... +70 °C (X3130)

More Information www.e-t-a.de/e951 (X3120)

www.e-t-a.de/e952 (X3130)

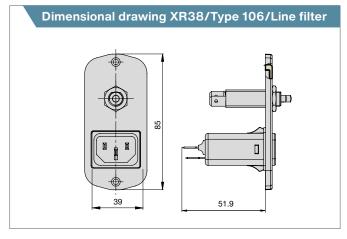


Technical data

Rated voltage AC 250 V

Rated current 10 A (IEC/EN)

Ambient temperature -25 ... +60 °C





Electronic Circuit Protectors and Electronic Circuit Breakers

Electronic circuit protectors are purely electronic overcurrent protection devices. Electronic circuit breakers, however, offer mechanical disconnection in addition to the electronic trip, i.e. actual physical isolation (bimetal).

Electronic overcurrent protection DC

Applications

Electronic overcurrent protection by means of electronic circuit protectors and circuit breakers is ideally suitable for the selective protection of system components in industrial plants and their supply lines, which are powered by DC switch mode power supplies.

Technology

The electronic overcurrent protection prevents voltage dips in the output voltage of switch mode power supplies both in the event of short circuits or overloads. These products also ensure selective protection or disconnection. Switching on loads with high input capacities as well as signalling an error in the system is easily possible. Errors are indicated by means of LEDs and auxiliary contacts. This enables targeted trouble-shooting and increases machine uptime.

Electronic overcurrent protection AC

Applications

Electronic overcurrent protection by means of electronic AC circuit breakers is ideally suitable for the selective protection of uninterruptible power supplies (UPS) in industrial plants. These solutions ensure true power safety through AC UPS systems.

Technology

In the event of a short circuit or an overload, the electronic overcurrent protection provided by electronic AC circuit breakers prevents a disconnection of the entire output voltage of the UPS systems. At the same time, these products ensure selective protection or disconnection even under very unfavourable load conditions, as the devices react faster than the UPS itself to the overload condition. Besides the selective protection, these devices offer a very high overall savings potential.





The ESS22-T double pole electronic circuit breaker allows individual integration into a plant concept of ungrounded power supply networks in the DC 24 V range. It is only 22.5 mm wide and only 90 mm high and deep and is therefore the ideal solution for compact control cabinets. The selective load protection of the ESS22-T provides double pole physical isolation of only the defective path in the event of an overload or a short circuit.

Typical applications:

- Plant engineering
- Process control



Description

The ESS30-S electronic circuit breaker with physical isolation is a "low energy breaker" for DC 24 V applications and available both with fixed and adjustable current ratings. It is approved according to VDE EN/EC 60934 and UL1077 as a circuit breaker for equipment protection and therefore perfectly suitable for the use in centralised and decentralised power supply units.

- Plant engineering
- Process control
- Power engineering

ELECTRONIC DC OVERCURRENT PROTECTION

Keep your automated systems running.

Major tasks:

The electronic overcurrent protection provides selective protection of system components in industrial plants powered by DC 24 V power supplies and for their supply lines. It also prevents voltage dips in the output voltage of switch mode power supplies to values below 18 V both in the event of a short circuit or an overload in a load circuit.

E-T-A's electronic overcurrent protection ensures selective protection and disconnection, even under very unfavourable overload conditions. Switching on loads with high input capacities is easily possible without increasing the rated current setting.

E-T-A's electronic overcurrent protection devices also provide error signalisation in the system. They increase transparency and minimise downtimes.

Characteristic features

All electronic protective elements allow connection of various load types, from resistive and inductive to capacitive

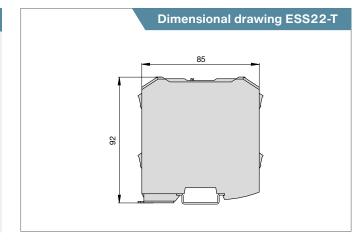
loads. Switching loads, such as lamps and motors, is available upon request. We offer models with fixed or with adjustable current ratings.

The devices have overload-proof and short circuit-proof switching outputs with active short circuit current limitation and a trip characteristic which depends on the overload. It is similar to the thermal-magnetic characteristics, but has a significantly narrower tolerance range.

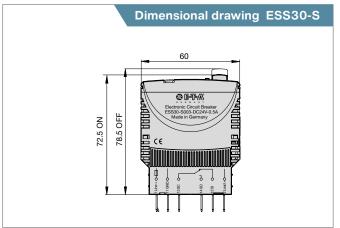
Your benefits

- Increased system availability through clear failure detection
- Reduced downtimes through quick trouble-shooting
- Simplified planning through clear planning variables
- Cost and time savings

Technical dataRated voltageDC 24 VRated current0.5 A, 1 A, 2 A, 3 A, 4 A, 6 A
8 A, 10 ACurrent limitationtypically 1.4 x INAmbient temperature0 ... +50 °CMore Informationwww.e-t-a.de/e352



Technical dataRated voltageDC 24 VRated current0.5 A, 1 A, 1/2 A, 3/6 A, 2 A, 3 A, 3.6 A, 4 A, 6 A, 8 A, 10 ACurrent limitationtypically 1.2 x I_NAmbient temperature0 ... +60 °CMore Informationwww.e-t-a.de/e353





The ESS31-T electronic circuit breaker offers actual physical isolation. After a manual disconnection or a trip, the physical isolation will effectively prevent any backfeed supply to the DC 24 V control voltage. The ESS31-T allows disconnection of the overload at 1.2 times the rated current within 500 ms, in the event of a short circuit even within 100 ms.

Typical applications:

- Machine construction
- Plant engineering



Description

The ESX10 and ESX10-S provide individual load protection against overload and short circuit and electronically and selectively disconnect the load in the event of a failure. The ESX10 is available with fixed current ratings from 0.5 A to 16 A. The ESX10-S is available with adjustable current ratings between 1 A - 10 A, adjustable in 1 A increments. Both devices are pluggable and compatible with the 17 plus and 18 plus power distribution modules.

Typical applications:

- Machine construction
- Plant engineering
- Process control



Description

The ESX10-T version offers overcurrent protection for DIN rail mounting. It is only 12.5mm wide and provides selective protection for all DC 12 V, DC 24 V and DC 48 V load circuits. This is realised by a combination of active, electronic current limitation in the event of a short circuit and an overload disconnection at 1.1 x $\rm I_N$ times. The ESX10-T protects all kinds of loads with a single trip curve.

Typical applications:

- Machine construction
- Plant engineering
- Process control



Description

The REF16-S selective load protection exclusively disconnects the faulty path in the event of an overload or a short circuit in the load circuit without affecting the DC 24 V supply. If there is an error in only one load circuit, a voltage dip will be reliably compensated and the disconnection of all loads connected to the switch mode power supply is prevented. The REF16-S limits the short circuit current to typically 1.25 times the rated current and disconnects the faulty circuit after 800 ms at the latest.

Typical applications:

- Machine construction - Plant engineering



Technical data

Rated voltage DC 24 V

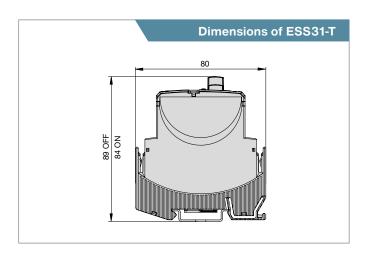
Rated current 0.5 A, 1 A, 2 A, 3 A, 3.6 A, 4 A,

6 A, 8 A, 10 A, 12 A

Current limitation typically 1.2 \times I_N

Ambient temperature 0 ... +50 °C

More Information www.e-t-a.de/e354



Technical data

Rated voltage DC 24 V

Rated current 0.5 A, 1 A, 2 A, 3 A, 4 A, 6 A

8 A, 10 A, 12 A, 16 A Adjustable current ratings: 1-10 A in 1 A steps

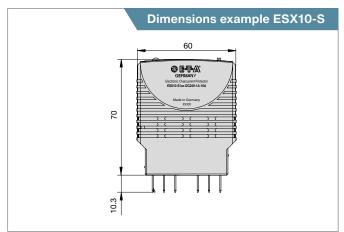
 $\textbf{Current limitation} \hspace{1.5cm} \text{typ. 1.8/1.5/1.3 x I}_{N}$

typ. $1.4 \times I_{N} / 2.5$

Ambient temperature 0 ... +50 °C

More Information ESX10: www.e-t-a.de/e355

ESX10-S: www.e-t-a.de/e356



Technical data

Rated voltage DC 12 V/DC 24 V/DC 48 V

Rated current 0.5 A, 1 A, 2 A, 3 A, 4 A, 6 A

8 A, 10 A, 12 A, 16 A, 20 A, 25

Α

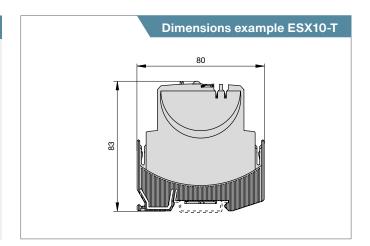
adjustable: 0.5/1/2 A, 2/3/4 A,

2/4/6 A, 6/8/10 A

Current limitation typ. $1.8/1.5/1.3/1.4 \times I_N$

Ambient temperature -25 ... +60 °C

More Information www.e-t-a.de/e357



Technical data

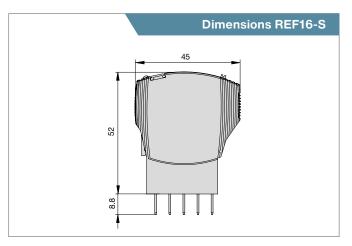
Rated voltage DC 24 V

Rated current 0.09 A, 0.5 A, 1 A, 2 A, 3 A, 4 A,

6 A, 8 A, 10 A

 $\textbf{Current limitation} \hspace{1.5cm} \text{typically 1.25 x I}_{_{N}}$

Ambient temperature -25 ... +50 °C



Circuit breakers and circuit protectors



Description

The EM12 supply modules for the power input of the REX system are available in different versions, providing true flexibility with regard to costs and functionalities.

Typical applications:

- Machine construction



Description

The PM12-T power distribution concept of the REX system can very easily be divided into two main groups. In the same system, the user can easily realise not only the + DC 24 V distribution, but also the minus - distribution 0 V (GND).

Typical applications:

- Machine construction



Description

The REX12 electronic circuit protector combines flexibility and compactness - whether single or double pole. Our REX12 is a space-saving and reliable protection, tailor-made for primary pulsed DC 24 V switch mode power supplies. The single pole circuit protector is available in all standard fixed rated currents from 1 A to 10 A. The double pole devices are available with fixed rated currents of 1 A, 2 A, 3 A, 4 A and 6 A and with adjustable rated currents between 1 A to 10 A.

Typical applications:

Machine construction



Description

The new REX22D completes the REX system and combines a trip curve with situated, active, linear current limitation with the typical slim design. It allows effective protection of all DC 24 V switch mode power supply applications with low overload capacity and for trip curves designed for DC 24 V drive technology.

- Machine construction
- Car production
- Automation



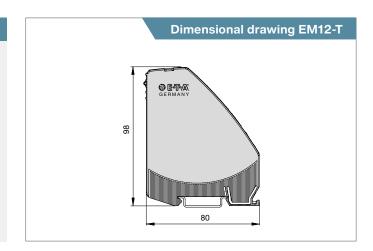
Technical data

Rated voltage DC 24 V (18 ... 30 V)

Rated current max. 40 A

Ambient temperature -30 ... +60 °C

More Information www.e-t-a.de/e359



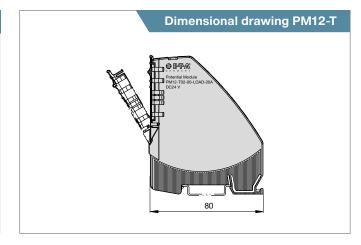
Technical data

Rated voltage DC 24 V (18 ... 30 V)

Rated current max. 20 A

Ambient temperature -30 ... +60 °C

More Information www.e-t-a.de/e359



Technical data

Rated voltage DC 24 V (18 ... 30 V)

Rated current Single-channel: 1 A, 2 A, 3 A, 4 A,

6A, 8A, 10A

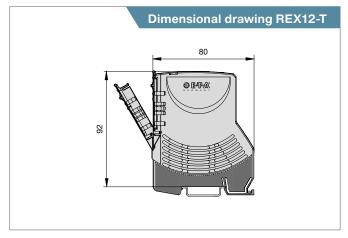
Double-channel: 1 A/1 A, 2 A/2 A, 3 A/3 A, 4 A/4 A, 6 A/6 A Double-channel: 1 A...4 A, 1 A ... 10 A

Current limitation Time-current characteristics

(REX12-T)

Ambient temperature -25 ... +60 °C

More Information www.e-t-a.de/e359



Technical data

Rated voltage DC 24 V (18 ... 32 V)

Rated current 1 A ... 20 A

fixed or adjustable

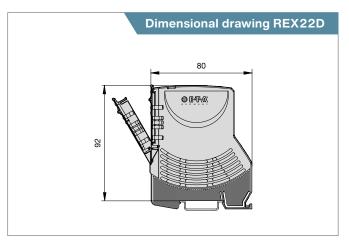
Load circuit disconnection Overload disconnection (I_(i)

typ. 3s

Short circuit disconnection (I_{KS})

typ. 0.01 to 1s

Ambient temperature -30 ... +60 °C







The EBU10-T hybrid circuit breaker is especially designed for the protection of AC UPS systems. The unit effectively ensures a stable power supply and true power safety. The circuit breaker consists of an MCB and an add-on electronic circuitry, which takes over measuring and evaluation tasks. The device can be adjusted to the capabilities of the used UPS. In the event of a failure, the circuit breaker will disconnect only the faulty path.

Typical applications:

Plant engineering

- Process control

ELECTRONIC OVERCURRENT PROTECTION AC

True power safety for UPS operation

The mechatronic EBU10-T circuit breaker provides selective overcurrent protection for UPS systems with AC 230 V. The unit consists of an MCB approved for short circuit interruptions up to 10 kA. The second element is an add-on electronic circuitry for measuring and evaluation tasks. The product is available with rated currents of 4 A, 6 A, 10 A and 16 A, with B and C characteristics, and is directly operated at the output of the respective UPS.

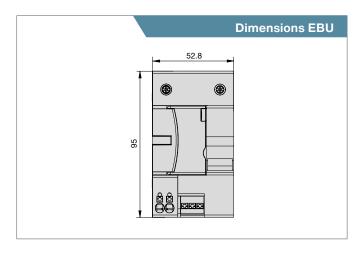
Uninterruptible power supplies only provide a limited current in the event of a short circuit. The current provided by the UPS is not sufficient to trip a thermal-magnetic overcurrent circuit breaker. This means, that in the event of a failure, the entire UPS system will be switched off.


The EBU10-T can be adjusted to the capability of the respective UPS unit and the actual load conditions via two selection switches. The device will reliably trip in the event of a failure, but only the defective load path will be disconnected. All other supply lines will remain unaffected. The unit tolerates switch-on operations and the corresponding high inrush currents.

Your benefits

- Increased system availability through effective protection
- Reduced overall costs through a 1/3 more efficient design
- Facilitated planning through adjustable overcurrent protection

Technical data	
Rated voltage	AC 230 V
Rated current	4 A, 6 A, 10 A, 16 A
Interrupting capacity I _{cn}	2 cycles (O-CO); U_N (AC); 10,000 A; cos phi = 0.5
Ambient temperature	-35 +60 °C
More Information	www.e-t-a.de/e400





Solid state relays

Applications

Solid state relays are suitable for continuous currents up to 50 A. They are used in any application where mechanical relays would quickly reach their limits.

Technology

Solid state relays combine high-end power semi-conductors with comprehensive know-how in terms of heat management, EMC-compliant design and overcurrent protection.

Timer relays

Applications

Timer relays control pumps, valves or motors which are meant to overtravel or stay open for a defined period of time. They also control the coordinated, sequential ON-switching of loads to avoid load peaks.

Technology

E-T-A timer relays combine proven mechanical or electronic contact systems with the flexibility of an electronic counter. As a replacement for standard automotive relays, you can implement an ON or OFF delay or both.

Special relays

Applications

The EXR10 is suitable for buses, trucks and construction machinery where it prevents a discharging of the vehicle battery. As soon as a voltage falls below a defined value, the load is automatically disconnected.

Technology

The integral microcontroller allows customer-specific programming and provides many additional functions. On our website you can find a relay configurator to design your own solution.

Power relays

Applications

Power relays switch high currents. Especially construction machinery and agriculture vehicles, as well as buses, trucks, industrial trucks and other specialty vehicles require high electrical loads. In these applications, power relays disconnect the entire on-board electrical system from the battery.

Technology

Depending on the application, E-T-A offers purely electro-mechanical relays, solid state relays and also a hybrid design consisting of an electro-mechanical switching system with an intelligent electronic control unit.

High voltage relays

Applications

The HVR10 high voltage relay is the right solution for electrified power trains in buses, construction machinery and specialty vehicles. Thanks to its high performance it is also suitable for charging stations, energy storages and as main relay in vehicles.

Technology

The HVR10 is a powerful hybrid high voltage relay in a compact design. It combines physical isolation of high voltages via an electro-mechanical contact and state-of-the-art semi-conductor technology.

Relay configurator







As replacement for standard automotive relays, the ESR10 is used in all applications where loads must be switched frequently, e.g. for controlling pumps, valves, lamps or fans.

- Boats
- Passenger cars
- Buses and trucks
- Specialty vehicles
- Construction machinery
- Forestry equipment and agricultural vehicles

SOLID STATE RELAYS

Durable, robust, silent.

The electronic solid state relay portfolio is used in all applications where mechanical relays soon reach their limits. They can be switched more frequently, more silent and faster than mechanical relays and are suitable for the use in buses and trucks, agricultural and forestry equipment, specialty vehicles and passenger cars.

Technology

Solid state relays combine high-end power semi-conductors with comprehensive know-how in the areas of heat management, EMC-compliant design and overcurrent protection. The electronics guarantee wear-free, silent and extremely fast switching for the entire typical life.

Your benefits:

- Reliable functioning for the entire vehicle lifetime through wear-free switching
- Flexible use of the devices through extraordinary robustness against environmental influences such as dust, humidity and vibration
- Maximum comfort for the driver through silent switching

Technical data

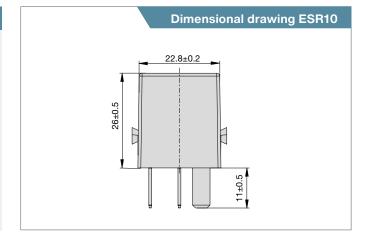
Rated voltage DC 12 V/DC 24 V

Rated current 10 A, 17 A, 30 A

Design Cubic:

22.8 x 15.4 x 26 mm

Ambient temperature -40 ... +85 °C







The ETR10 combines the timer relay function with overcurrent protection in a single component, minimising the number of connections in the circuit and reducing the failure risk. If an overload in the load path has led to an off-switching of the device, the ETR10 can be remotely switched on again.

- Buses and trucks
- Construction machinery
- Specialty vehicles Passenger cars Rail vehicles
 - Boats
- Agricultural vehicles and forestry equipment

TIMER RELAY

Flexible, time-saving, cost-saving.

Timer relays are suitable for the use in passenger cars, trucks, buses as well as construction machinery, agricultural machinery and specialty vehicles. They control pumps, valves or motors, which are meant to overtravel or stay open for a defined period of time. They also control the co-ordinated, sequential on-switching of loads to avoid load peaks (e.g. with fans). E-T-A timer relays are available for DC 12 V and DC 24 V applications and are suitable for standard car relay sockets according to ISO 7588.

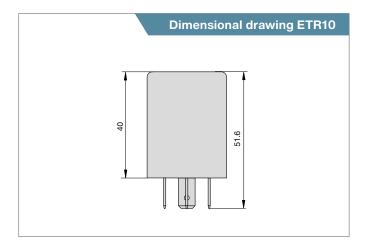
Technology:

The ETR10 provides all benefits of an electronic contact system and the flexibility of an integral micro controller.

Your benefits:

- Reduced complexity through a customer-specific software that can be perfectly adapted to the customer applications.
- Direct replacement of standard relays through intelligent relays with additional functions
- Long typical life due to a fully electronic contact system

Rated voltage DC 12/DC 24 V Rated current 10 A/30 A Design cubic: 30 x 30 x 40 mm Ambient temperature -40 ... +85 °C Contact system electronic More Information www.e-t-a.de/e455







The EXR10 electronic special relay combines undervoltage detection with many special functions in a single device: Diagnosis, timer, relay and safety functions. The EXR10 main functions, such as overcurrent protection, can be customer-specifically designed with our configurator on the E-T-A homepage.

Typical applications:

- Construction machinery - Buses

TrucksBoatsPassenger cars

- Agricultural and forestry equipment

SPECIAL RELAYS

Long-lasting, versatile, robust.

The EXR10 is suitable for buses, trucks and construction machinery where it prevents a discharging of the vehicle battery. As soon as a voltage falls below a defined value, the load is automatically disconnected.

Technology

The integral microcontroller allows customer-specific programming and provides many additional functions. On our homepage, you can design your solution with our relay configurator.

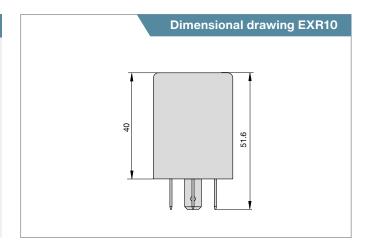
Your benefits

- Increased vehicle operational readiness through reduced maintenance thanks to wear-free switching
- Extraordinarily robust and resistant to environmental influences
- Individually adjustable with the online configurator

To the relay configurator:



Technical data Rated voltage DC 12 V/DC 24 V Rated current 1 A ... 30 A Design cubic Contact system electronic Ambient temperature -40 ... +85 °C More Information www.e-t-a.de/e456







The MPR10 is a bistable power relays, i.e. a short current impulse is required only for the switching operation. The contact is held in its position by permanent magnets without using current. The MPR20 is a monostable power relay. It immediately switches to its original state if the power supply is interrupted, which is considered an additional safety factor.

Typical applications:

- Buses
- Trucks
- Specialty vehicles
- Construction machinery
- Agricultural vehicles and forestry equipment



Description

The HPR10 is a hybrid power relay. By combining an electro-mechanical switching system with the intelligence of a microcontroller in the same unit, E-T-A offers the smartest power relay on the market. The HPR10 main functions, e.g. the overcurrent protection, can be customer-specifically designed with our configurator.

- Buses
- Trucks
- Specialty vehicles
- Construction machinery
- Agricultural vehicles and forestry equipment

POWER RELAYS

No maintenance despite high currents.

Power relays are designed for switching high current loads and for disconnecting the battery from the on-board electrical system. The MPR10, MPR20 and HPR10 single pole power relays have an electro-mechanical switching system and are available with various mounting methods. Corresponding to their protection class, the relays are protected against water ingress and dust. Therefore, they are the perfect choice for demanding applications in utility vehicles.

The MPR10 power relay is a bistable relay. It only requires a short current pulse for the switching operation. Permanent magnets keep the contact in the respective position without current.

The MPR20 is a monostable high current relay. It immediately switches to its original state if the power supply is interrupted. The fully integral power saving electronics reduce power consumption to less than 2 W.

The HPR10 is a hybrid power relay. It includes an electro-mechanical relay and its own electronic control unit.

This electronic circuitry can be level- or edge-controlled and manages the intelligent activation of the bistable electro-mechanical switching mechanism, an additional timer control (ON or OFF delay) and other configurable functions. All power relay versions are available for DC 12 V, DC 24 V and 48 V voltage levels.

The EPR10 is a solid state relay for high continuous currents (75 A to 200 A) and a reliable alternative for mechanical relays. The EPR10 requires up to 80 % less space than conventional solid state relays because it does not need a heat sink. The low holding current and the low internal resistance reduce power and thermal losses. The remaining heat is dissipated via the connecting cables. The reduced energy consumption also minimises CO_2 emissions.

The relay is practically maintenance-free and has a very long typical life compared to conventional mechanical relays. Optionally available functions such as overcurrent protection help further reduce system costs.

Technical data

Rated voltage DC 12 V/DC 24 V/DC 48 V

Rated current 100A, 200A, 300A

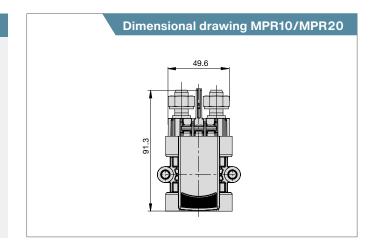
Terminal options Studs

HDSCS plug

Ambient temperature -40 ... +85 °C

More Information MPR10: www.e-t-a.de/e552

MPR20: www.e-t-a.de/e554



Technical data

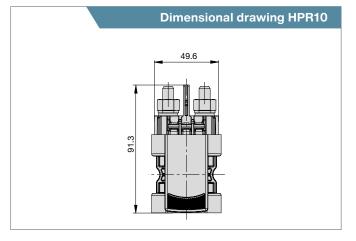
Rated voltage DC 12 V/DC 24 V/DC 48 V

Rated current 100A, 200A, 300A

Terminal options Studs

HDSCS plug

Ambient temperature -40 ... +85 °C





The EPR10 electronic power relay is a solid state relay for high continuous currents. This relay is used in utility and specialty vehicles where reliability and operational safety play an important role. At DC 24 V, the EPR10 allows a continuous load of up to 200 A.

Two versions are available: with (EPR10-P) and without protective function (EPR10-N). Two performance classes are available for EPR10-N (up to 100 A and up to 200 A).

- Construction machinery
- Agricultural machinery
- Specialty vehicles

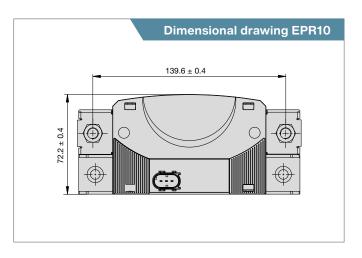



Rated voltage DC 12 V/DC 24 V

Rated current EPR10-P (with protective function) 75 A, 100 A, 125 A, 150 A, 175 A, 200 A

Ambient temperature -40 ... +85 °C

More Information www.e-t-a.de/e551







The HVR10 is based on a hybrid switching concept and combines the benefits of a physical isolation with the performance of semi-conductors.

- Arch-free disconnection
- Physical isolation
- Monitoring of mechanical contact bridges

- Buses, trucks, construction machinery and specialty vehicles with electrical power train
- Charging stations, energy storage and main relays in the vehicle

HIGH-VOLTAGE RELAYS

for the electrified power train.

The HVR10 is a powerful hybrid high-voltage relay in a compact design. It combines physical isolation of high voltages via an electro-mechanical contact and state-of-the-art semi-conductor technology. The hybrid, arch-free switching system ensures multiple and reliable disconnection of up to 2 Megawatt - 2,000 A/1,000 V even in the event of an overload.

The device can handle higher short circuit currents up to 5,000 A until the fast high-voltage fuse trips. The fist-sized unit can switch and permanently process 300 A up to 100,000 times, arc-free and wear-free. The innovative self-monitoring function immediately signals critical operating conditions to the controlgear.

Standards

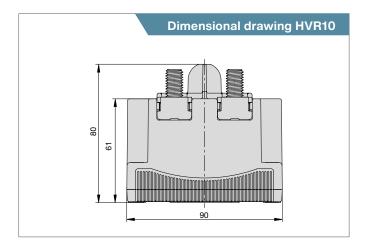
Meets the requirements according to:

- ISO 16750
- ATF 16949
- ECE R10
- ASIL upon request

Your benefits

- Reliable disconnection even in critical situations up to 2,000 A at 1,000 V
- High protection of the on-board electrical system through integral error detection and indication
- Long typical life through arc-free switching

Technical data	
Rated voltage	900V 1000V
Max. voltage Continuous current	300 A
Ambient temperature	-40 +85 °C
More Information	www.e-t-a.de/e555







The E-T-A E-1048-S6xx solid state remote power controller is an opto-decoupled, transistorised switching device providing both protection and signalling. It is used wherever safe switching and protecting resistive, inductive or illumination loads in DC voltage systems is required.

Typical applications:

- Machine construction
- Plant engineering



Description

The E-T-A amplifier for the E-1084-S7 PLC outputs is a transistorised switching device with integral protection and signalisation functions. It is used in applications where the existing PLC output power is not sufficient. In addition, the device provides protection against short circuit and overload as well as a monitoring function with regard to wire break. The E-1048-S7 solid state remote power controller reduces the number of components such as fuses and relays and avoids the use of expensive powerful output boards.

- Machine construction
- Plant engineering

SOLID STATE REMOTE POWER CONTROLLERS

Relay, overcurrent protection and diagnostic functions in a single device

The single pole or double pole electronic solid state remote power controllers combine a relay function with overcurrent protection and diagnostic functions, i.e. three functions in only one module. The devices are designed for the connection to PLC outputs customary in the industry. They protect connected loads against the consequences of short circuit and overload. Besides the switching function typical of a relay, the SSRPCs are also suitable as coupling relays for monitoring the circuit with regard to wire break. They feature a compact design and allow control, protection and load circuit diagnosis without time-consuming wiring efforts. This helps save time and money.

Features

Electronic solid state remote power controllers combine three functions in a single module. They offer the best

possible load protection and tolerate ambient temperatures up to +60 °C. They can be remotely controlled and are suitable for plug-in and rail mounting.

Your benefits

- Increased machine uptimes through error detection and diagnosis
- Reduced number of components through 3 functions combined in a single unit
- Space-savings through a compact design
- Reduced costs through reduced number of single components
- Time-savings through facilitated wiring

Technical data

Rated voltage DC 24 \

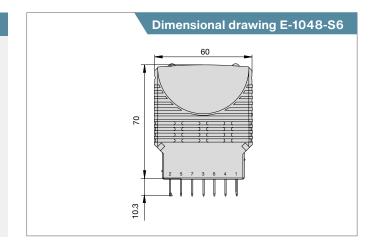
Rated current 0.5 A, 1 A, 2 A, 4 A

Current limitation 25 A (0.5 A/1 A type)

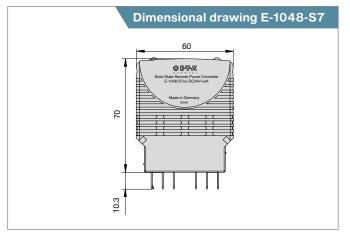
75 A (2 A/4 A type)

Ambient temperature 0 ... +60 °C

More Information www.e-t-a.de/e501



Rated voltage DC 24 V Rated current 0.5 A, 1 A, 2 A, 4 A, 5 A Current limitation 25 A (0.5 A/1 A type) 75 A (2 A/4 A/5 A type) Ambient temperature 0 °C ... +60 °C More Information www.e-t-a.de/e502





The E-1072-128 solid state remote power controller fully complies with the CE marking according to the EN 60204 part 1 EU Machinery Directive for ungrounded DC 24 V supply systems (»IT systems«). It is a double pole electronic solid state remote power controller for magnetic valves (hydraulics, pneumatics), magnetic brakes and clutches with a rated voltage of DC 24 V and a max. rated current of 3 A.

Typical applications:

- Plant engineering (steel industry)
- Power engineering (power plants)



Description

The Smart Power Relay E-1048-8I is a remotely controllable electronic relay and holds three functions in a single device:

- Solid state relay
- Electronic overcurrent protection
- Status indication and diagnostic functions
 The 7-pole INLINE version e.g. fits into E-T-A's 17-P10-Si
 terminal block. The rated current of the devices
 can be adjusted between 1 A to 20 A.

Typical applications:

- Construction machinery
 Agricultural machinery
- Specialty vehicles



Description

The E-1072-100 solid state relay is a double pole electronic solid state remote power controller, suitable for resistive, inductive and capacitive loads with a rated voltage of DC 24 V an a maximum rated current of 3 A. The switching output prevents an accidental restart or the risk of dangerous movements in a machine. This can occur in case of a ground fault in systems with ungrounded power supply (cf. Machinery Directive 89/392/EEC and 93/44/EEC or EN60204 Part 1 "Electrical equipment of machines", Para. 9.4.3.1).

Typical applications:

- Plant engineering (steel industry)
- Power engineering (power plants)



Description

Unlike conventional relays, the SPR10-T has an integral overcurrent protection. This device can switch powerful loads and protect them against overcurrent. By combining the relay, the overcurrent protection, diagnosis and power distribution in only one unit, it provides space savings and reduces complexity and stock-keeping costs.

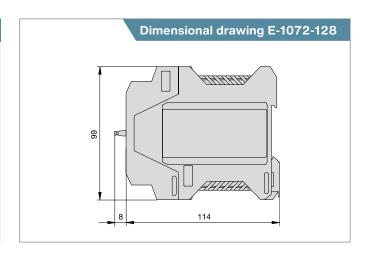
- Automation Car production
- Utility vehicles Steel industry



Technical data

Rated voltage DC 24 V
Rated current max. 3 A

More Information www.e-t-a.de/e507



Technical data Rated voltage

DC 12/DC 24 V

Rated current Version 1: 1 A, 2 A, 3 A, 5 A,

7.5 A, 10 A

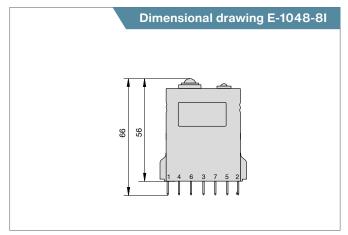
Version 2: 15 A/20 A

Current limitation typically 75 A (version 1)

typically 350 A (version 2)

Ambient temperature -40 °C ... +85 °C

More Information www.e-t-a.de/e503

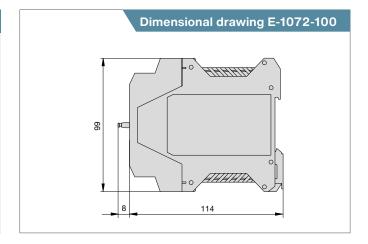


Technical data

Rated voltage DC 24 V

Rated current50 mA ... 3.0 ACurrent limitationapprox. 12AAmbient temperature0 °C ... +50 °C

More Information www.e-t-a.de/e506



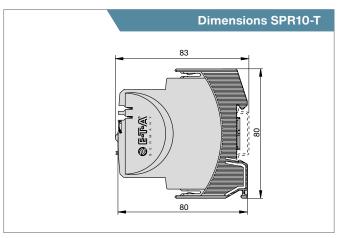
Technical data

Rated voltage DC 12/DC 24 V

Max. voltage DC 32 V

Max. overload 200 A

Ambient temperature -40 ... +60 °C





Power distribution modules and power distribution systems for DIN rail mounting

Power distribution systems and modules for overcurrent protection are ideally suitable for compact power supply units. They are typically installed in control cabinets or decentralised power distribution units where the overcurrent protection is connected to a joint supply unit. The individually usable overcurrent protection will protect individual loads and their supply cables against the consequential damages of overcurrent and short circuit.

The 17plus and 18plus power distribution systems can be mounted side by side in a modular design and require very little space. These solutions are suitable for direct rail mounting and offer a complete mounting and power distribution system. They are freely configurable on site and are perfectly suited for wiring and protecting all loads and their supply lines.

The flexible SVS power distribution systems can be individually adjusted to the respective application. The complete unit is suitable for direct DIN rail mounting. Power distribution, e.g. from a DC 24 V switch mode power supply to several slots can be realised using printed circuit board technology. The required plug-in type circuit breakers are available in many different versions. They ensure the best possible protection of the connected load and its supply line.

Power distribution systems for 19" and control cabinet systems

We offer customised solutions for power distribution and protection, tailor-made to the customer's requirements. For this, we efficiently combine all required elements for power distribution and protection in a single unit.

Tailor-made to the corresponding application, we offer standardised series products as well as individual solutions for complex tasks. Our solutions convince through their integral protection, facilitated installation, minimum space requirements and cost-effectiveness.

Our well-proven modular system allows accommodation of maximum performance in minimum space.

Applications

- Vehicles (AC 230 V, AC 400 V,
 DC 12 V, DC 24 V, DC 48 V, DC 400 V)
- Automation (AC 230 V, AC 400 V, DC 24 V, DC 48 V, DC 400 V)
- Telecommunications (AC 230 V, AC 400 V, Minus DC 48 V, Minus DC 65 V, Minus DC 400 V)

Solutions

- Power-D-Box®-Systems
- Power-Distribution-Modules
- Power-Board-Modules



Power distribution system 18plus "compact" system

optionally fitted with

- ESS30-S electronic circuit breakers
- ESX10 electronic circuit protectors
- 2210-S thermal-magnetic circuit breakers

Line terminals PLUS screw terminals PLUS signalling terminals PLUS integral wiring harness PLUS flexible circuit breaker population. More than 18 features complement each other in their effect!



Power distribution system optionally fitted with

- ESS30-S electronic circuit breakers
- ESX10 electronic circuit protectors
- 2210-S thermal-magnetic circuit breakers



POWER DISTRIBUTION MODULES AND SYSTEMS

Compact, flexible and cost-effective

17 plus and 18 plus power distribution modules

The 17plus and 18plus power distribution modules combine selective overcurrent protection with a flexible, modular power distribution in load circuits. These solutions are flexible, can be easily adjusted individually and are therefore extremely cost-effective.

Your benefits:

17 plus and 18 plus modules

- Flexibility through a modular design
- Reduced costs through individual adjustment to the application
- Reduced wiring time through fast and centralised wiring
- Space-saving through a slim design of the modules

SVS power distribution systems

The SVS power distribution systems combine selective overcurrent protection and power distribution in load circuits and provide a compact solution within a single system. This is what makes SVS solutions so efficient and cost-effective.

Your benefits:

SVS power distribution systems

- Cost-saving through reduced wiring efforts and reduced number of components
- Space-saving through a compact and centralised distribution in a single component
- Time-saving through unified planning concept and clear power distribution arrangement



Printed circuit board



Connector




Power distribution system









Description

The 17 plus module is a mounting and power distribution system. It consists of individual components accommodating two single pole circuit breakers or overcurrent protection devices with a width of 12.5 mm. They are plugged into the 17 plus module and snapped onto a DIN rail.

Can be combined with:

- 2210-S, 3600, 3900 circuit breakers
- ESS30 electronic circuit breakers and ESX10 electronic circuit protectors
- E-1048-S7... solid state remote power controller



Description

The 18plus power distribution module is a compact wiring solution for all load and signal lines of the DC 24 V control voltage whether it is a decentralised power distribution or a centralised system concept. The system can be equipped with different E-T-A circuit breakers and protectors and includes a complete mounting and power distribution system with state-of-the-art push-in technology for DIN rail mounting.

Can be combined with:

- 2210-S
- ESS30, ESX10



Description

The SVS04 power distribution board for DIN rail mounting distributes the current supplied by a switch mode power supply to four or eight slots. It selectively protects the connected loads by means of integral circuit breakers. The SVS04 power distribution system simplifies wiring and distribution in short-circuit-limited DC 24 V applications with a max. load current of 8 A per channel and a max. total current of 40 A. Five protected »L+« load outputs per slot and 15 or 300 minus terminals significantly help reduce the usual wiring time.

Can be combined with:

- 2210-S, ESS30, ESX10



Description

The SVS25 power distribution system meets all requirements of the automation technology with regard to reliable overcurrent protection and optimised current distribution. It is designed for DIN rail mounting and distributes the voltage potentials supplied by a DC 24 V switch mode power supply to eight slots. At the same time, it selectively protects the connected loads by means of the integral REF16-S101-DC24V electronic circuit protector. Ten protected »+« load outputs and ten minus terminals per slot significantly help reduce wiring time.

Can be combined with:

- REF16



Rated voltage AC 250 V; 3 AC 433 V; DC 65 V

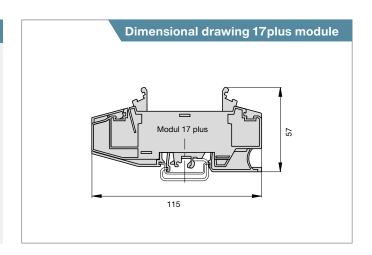
(without circuit breaker)

Rated current max. 50 A total current

Signalling Group signalling max. 10 A

max. 1 A per channel

More Information www.e-t-a.de/e601



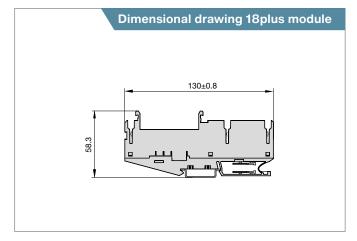
Technical data

Rated voltage DC 24 V

Rated current max. 80 A total current

Signalling make contacts connected in series

More Information www.e-t-a.de/e602



Technical data

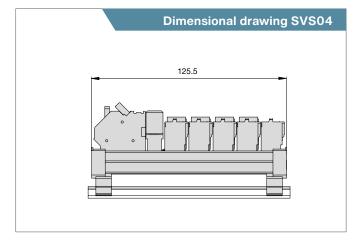
Rated voltage DC 24 V

Rated current max. 40 A total current

Signalling Group signalisation

DC 30 V/0.5 max. signal outputs pre-wired on PCB

More Information www.e-t-a.de/e603



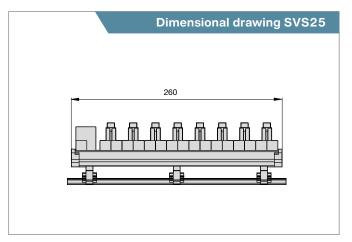
Technical data

Rated voltage DC 24 V (18 ... 30 V)


Rated current max. 40 A total current


Interrupting capacity I_{cn} Group signalling

DC 24 V/max. 0.5 A









CUSTOMER-SPECIFIC SYSTEM SOLUTIONS

Electrical system and CAN solutions for mobile machines

E-T-A system solutions is a team of experts, developing electrical system and CAN solutions for different vehicles according to your requirements, ideas and technical specifications. Our motivation for each project we realise is finding reliable solutions which are easy to install and maintain in cooperation with our customers.

Our solutions for you:


- Innovative E-T-A components combined in coordinated solutions
- Individual printed circuit board solutions, from the plain power distribution module to the energy and data distribution module
- Facilitated integration and compact housing solutions up to IP6K9K
- · High-voltage solutions
- Integration of complete CAN systems, from the power distribution module to the HMI
- Economic solutions at small quantities

Your benefits:


- System optimisation adjusted to your application: We develop solutions perfectly adjusted to the application together with our customers
- Plug-and-Play: Simplified vehicle integration through many plug-in connector options
- Facilitated maintenance and aftersales: Flexible replacement through plug-in type components
- Cost-savings and risk minimisation: Extremely short mounting times and risk minimisation through pre-wired plug-in connectors

Typical applications:

- Trucks
- Buses
- Agricultural vehicles and forestry equipment
- Construction machinery
- Specialty vehicles







Power-D-Box® SYSTEMS

From a single component to sub-distribution to the entire control cabinet

A wealth of possibilities

- The Power-D-Box® and Power Distribution Modules ensure optimised power distribution, selective overcurrent protection and intelligent signalling on printed circuit board basis.
- Power-D-Boxes® and Power Distribution Modules in a 19" design can be entirely adapted to the customers' needs. According to the »plug and play« principle, they only have to be connected.
- We also offer complete control cabinet solutions which provide even more compact accommodation of your power distribution systems, e.g. as so-called *BonsaiCabinets*°.

Successful in many markets

Chemical industry, foodstuffs and pharmaceutical industry, power engineering and power plants (signalling and transmission technology), oil and gas, car production, data centres and telecommunications: These are the key industries for our products and applications.

Technology

Our system solutions are suitable for the voltage levels AC 230 V, AC 400 V, DC 24 V, DC 48 V, DC 400 V, minus DC 48 V, minus DC 65 V, minus DC 400 V at various current ratings. The system solutions of our *Power-D-Box*° and Power Distribution Module series enable compact power distribution featuring the key requirements of safety, transparency and a space-saving design, as well as redundancy and selectivity.

The modular design allows flexible, reliable and easy extension of our power distribution systems.

Further components of our power distribution systems are back-up fuses which are integrated in the supply modules. In addition, they feature a reliable, selective DC 24 V protection with electronic circuit protectors, a modular design to increase the number of channels and a clear cable management.



Your benefits


- Shorter lead times
- No time-consuming tests required,
 all components are optimally coordinated
- No preparation works necessary, as E-T-A offers complete solutions

Modular power distribution systems can be exactly adapted to the application.

They include:

- Practical cable arrangement
- Optional total current display
- Load terminals with push-in technology
- Compact wiring by means of PCB
- Decoupling diodes with integral heat sink
- Reversible flanges (for 19" rack mounting or backplane mounting)

The modular system helps reduce the project run time.



Description

The *Power-D-Box*° with PCB 2HU can be populated with the pluggable 3600, 3900, 2210 thermal-magnetic circuit breakers, the ESX10 electronic circuit protectors or with the ESS30 electronic circuit breakers. The group signalisation and the entire conduits feature a compact PCB design. The PCB can be connected with terminals directly on the circuit board or via additional terminals. A voltage display or a junction of two redundant supply lines via de-coupling diodes are optionally available.

Typical applications:

Process control



Description

The Economy *Power-D-Box*° is a compact power distribution system. The redundantly designed system can be equipped with 8340-F or 8335 circuit breakers. The busbars, as well as the group signalisation are installed in a plastic housing, protected against brush contact with live parts. Connection of loads is from the front via blade terminals which are protected against reverse polarity. Besides various preferred types, we can offer individual solutions, perfectly tailored to your application.

Typical applications:

Telecommunications



Description

The High *Power-D-Box*° is a compact power distribution system. The system accommodates 8345 type circuit breakers. The entire current routing and group signalisation are installed in a compact metal housing, protected against brush contact with live parts. Depending on the application, the loads can be connected on the rear or on the front by means of screw terminals. Besides various preferred types, we can offer individual solutions, perfectly tailored to your application.

Typical applications:

Process control
 Telecommunications



Description

The Power Distribution Module can be equipped with pluggable 3600, 3900, 2210 thermal-magnetic circuit breakers, the ESX10 electronic circuit protectors or with ESS30 electronic circuit breakers. The group signalisation and the entire conduits feature a compact PCB design. Connection is done via spring-loaded terminals, the supply feed is connected via screw terminals. Cable organizers, current display or junction of two redundant supply lines via de-coupling diodes are optionally available.

Typical applications:

- Process control



Rated voltage Max. AC 50 V/230 V

Max. DC 65 V

Rated current Total current max. 100 A/80 A

Individual load max. 16 A

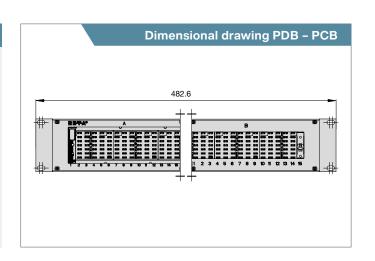
Number of channels Max. 1 x 30

Max. 2 x 15 redundant

Cable cross sections Supply max. 35 mm²

Load max. 2.5 mm²

More Information www.e-t-a.de/e701



Technical data

Rated voltage Max. DC 80 V

Rated current Total current max. 132 A

Individual load max. 25 A

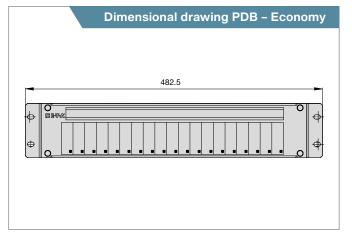
(30 A upon request)

Number of channels 2 x 8

Cable cross sections Supply max. 50 mm²

Load max. 6 mm²

More Information www.e-t-a.de/e702



Technical data

Rated voltage Max. DC 80 V

Rated current Total current max. 232 A

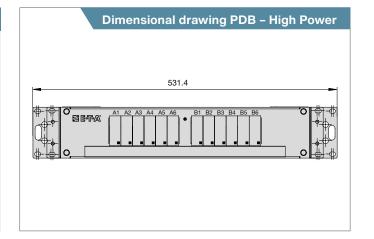
Individual load max. 125 A

Number of channels 2 x 8

Cable cross sections Supply max. 95 mm²

Load max. 35 mm²

More Information www.e-t-a.de/e703



Technical data

Rated voltage Max. AC 50 V

Max. DC 50 V

Rated current Total current max. 100 A

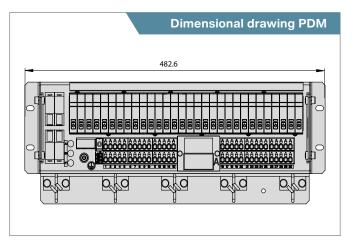
Individual load max. 16 A

Number of channels 1 x 30

2 x 2 redundant

Cable cross sections Supply max. 35 mm²

Load max. 2.5 mm²





DISTRIBUTION Intelligent complete systems for power distribution and overcurrent protection PowerPlex®

SCS® Smart Control Systems for utility vehicles

SCS Smart Control Systems® is an intelligent power distribution solution for vehicles with CAN communication. Comprehensive diagnostic functions allow early error detection and reduce or prevent consequential damage, vehicle breakdowns and downtimes. Existing CAN networks can be extended easily and quickly through the flexible and compact CAN controllers.

Applications:

- · Agricultural vehicles and forestry equipment
- Construction machinery
- Specialty vehicles
- Trucks
- Buses

Control Plex® Rack for Datacentres and Telecommunications

ControlPlex® Rack is the intelligent complete solution for power distribution and overcurrent protection in the area of telecommunications combined with smart control and monitoring technology. Thanks to selective protection, the modular system ensures unrivalled equipment uptime and provides the user a convenient remote management in addition to performance data recordings.

With the *ControlPlex*° Rack, E-T-A provides tailor-made complete solutions for power distribution and protection, according to the customer's specification.

Applications:

Telecommunications (Minus DC 48 V, Minus DC 65 V)

Solutions

- ControlPlex® Rack systems

Control Plex® DINrail for plant engineering and process automation

The flexible *ControlPlex*° DINrails are intelligent power distribution and protection solutions for direct DIN rail mounting. They can be adapted and extended without any problem thanks to their modular design. Transparency is ensured thanks to the PROFINET, EtherCAT, EtherNet IP, Modbus TCP, IO-Link and Modbus RTU connection to the superordinate control system. Unintended process downtimes are prevented and machine and system

availability is increased through continuous measuring data recording.

Applications:

- Machine construction and process control
- Process automation
- Building automation

PowerPlex® for boats and mobile homes

PowerPlex® is a modular, CAN bus-based control system which helps implement intelligent on-board electrical systems on boats and in mobile homes. Increasing digitisation makes smart on-board electrical systems in this sector a major subject in global competition. E-T-A's **PowerPlex**® offers an overall concept for interlinking and controlling the on-board equipment, significantly increasing user convenience and safety. From intelligent control

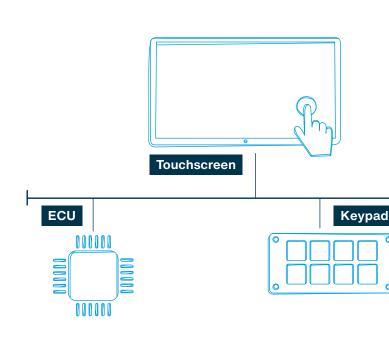
units with touchscreens to automatic sensors and manual momentary switches or smartphone and tablet applications – with *PowerPlex** you keep control of the entire on-board electrical system.

Applications:

- Boats, yachts
- Caravans, mobile homes







SCS® SMART CONTROL SYSTEMS

Intelligent power distribution in utility vehicles with CAN communication

The CAN bus technology and the SAE J1939 network protocol based on the CAN 2.0B specification are the standard for the connection of components in utility vehicles of all kinds. The Smart Control Systems product group developed by E-T-A complies with this standard. A major benefit of this technology is the decreased number of cables saving material and production costs, as switching elements can be directly switched ON or OFF and diagnosis information can also be sent via the CAN bus.

The SCS1000 and SCS3000 high-performance power distribution modules combine power distribution of high currents and handling of complex loads with integral logics, control functions and CAN connection in an extremely compact design. Even without an external ECU, logic links and calculations can be implemented in the device itself. The PDUsetup graphical programming environment allows flexible configuration of the SCS1000 and SCS3000 adapted to the application.

The intelligent SCS200 power distribution module provides comprehensive diagnoses information, such as load current per channel, total current, voltage and output

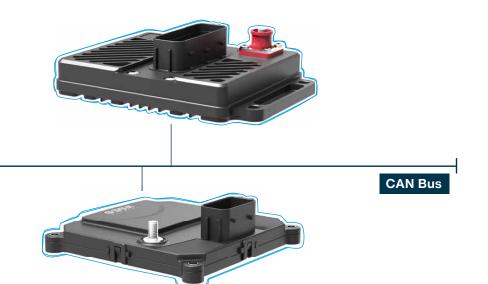
status, as well as overload alarm. The diagnostic functions allow early error detection and reduce or prevent consequential damage, vehicle breakdowns and downtimes.

The flexible and compact CAN controllers SCS10, SCS20 and SCS30 allow facilitated and fast expansion of existing CAN networks. This is a great benefit for a wide range of vehicle options. Devices can be easily plugged into conventional automotive sockets without additional wiring efforts.

E-T-A's SCS products help digitise the on-board electrical network and reduce complexity at the same time. We will be happy to support you in your first steps into the CAN world, which can be easily realised with our SCS product group.

Typical applications:

- Construction machinery
- · Forestry equipment and agricultural vehicles
- Specialty vehicles
- Trucks
- Buses



Your benefits:

- Versatile use through easy integration into existing CAN networks
- Digitisation of the on-board electrical systems through CAN interfaces
- Increased safety and load management through diagnostic functions

SCS° Smart Control Systems relies on CAN bus technology and the SAE J1939 network protocol to create a network between the components in utility vehicles.



Description

It is an intelligent power distribution system allowing decentralised control and monitoring of loads via CAN bus. The design features a PCB-based power distribution in a compact IP67 enclosure. This Plug & Play solution helps reduce wiring efforts and save space. The diagnostic functions and integral CAN connection ensure both safety and connectivity.

Diagnostic functions:

- Load current
- Total current
- Voltage
- Output status
- Overload message

SCS1000

Description

The SCS1000-16 combines performance and logic in one module and is the perfect solution for smaller system architectures. The intelligent power distribution module has 16 outputs and provides different versions for both high side and low side switching. The SCS1000 modules can be flexibly configured via a graphic programming environment.

Typical applications

- Specialty vehicles
- Utility vehilces
- Off-Highway vehicles
- Motor sports & Rallye sports
- Construction machinery and agricultural vehicles



Description

The SCS3000 modules combine performance and logic in one device. With 34, 48 or 64 outputs and many interfaces, these intelligent high-performance power distribution modules are highly suitable for large system architectures. The 16 outputs version is suitable for smaller, decentralised system architectures. The SCS3000 modules can be flexibly configured via a graphic programming environment.

Typical applications

- Specialty vehicles
- Utility vehilces
- Off-Highway vehicles
- Motor sports & Rallye sports
- Construction machinery and agricultural vehicles



Rated voltage DC 12 V, DC 24 V, DC 48 V

Max. load current per load

channel

 4×30 A (12 V), 2×25 A (24 V),

3 x 15 A (48 V),

all other channels 10 A

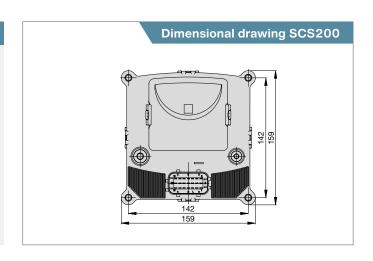
Analogue inputs

Communication SAE J1939, CANopen, CAN 2.0B

Degree of protection IP66 / IP67

Ambient temperature -40 ... +85 °C

More Information www.e-t-a.de/e564



Technical data Rated voltage

DC 12 V/DC 24 V

160 A

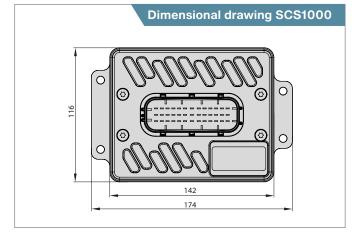
Total current

Outputs 16 (4 x 32.5A)

Communication CAN 2.0B, SAE J1939

Ambient temperature -40 ... +85 °C

More Information www.e-t-a.de/e565



Technical data

Rated voltage DC 12 V/DC 24 V

Total current SCS3000-34, 48, 64: 280 A

SCS3000-16: 200 A

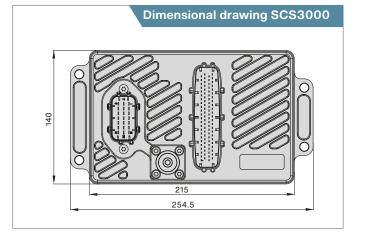
Outputs 16 (4 x 35 A & H-bridges)

34/ 48/ 64 (10 x 35 A &

H-bridges)

Communication CAN 2.0B, Ethernet, RS232

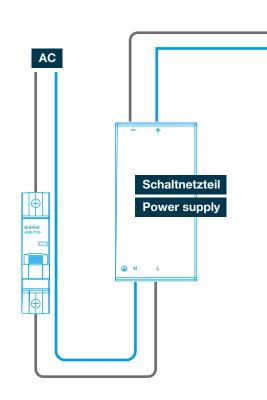
Ambient temperature -40 ... +85 °C











Control Plex® - EM12D SYSTEM

System transparency and remote access for machine construction and process control

The requirements for modern machinery and equipment are constantly growing. Therefore, system transparency, remote maintenance and remote access have become competitive edges.

The intelligent REX system is the perfect solution for the machine building industry. The system combines the well-proven quality of a DC24V overcurrent protection with the communication options of IO link and Modbus RTU.

It allows complete transparency of the DC24V power supply and provides all necessary information for a reliable production process in this plant sector. The new generation of the REX electronic overcurrent protection system combines the intelligent EM12D supply module and the REX12D or REX22D electronic circuit protectors, available as single or double pole versions, in a modular design so that they can be mounted side by side.

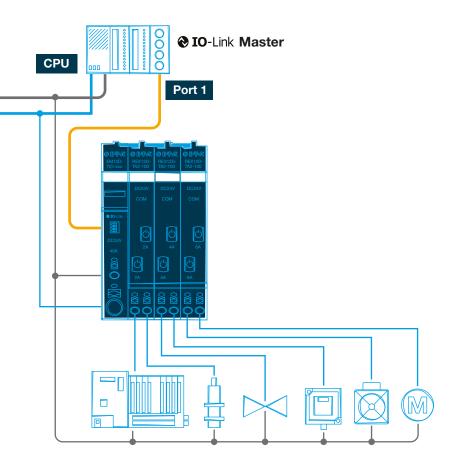
Features and Benefits

- Control, diagnosis and monitoring via IO link and Modbus RTU
- Selective load protection by means of electronic trip curve
- No accessories required to connect the components
- Only 6.25 mm per channel (2-channels)
- Fixed or adjustable current ratings up to 20 A.
- Manual ON/OFF/reset momentary switch
- Connection via push-in terminals including terminal actuator

Benefits:

- Increased machine availability through high transparency and remote diagnosis
- Cost-saving as no further accessories are required
- Space-saving with a width of only 6.25 mm per channel
- Highly flexible current ratings from 1 A to 20 A

Your smart DC 24 V protection with **10**-Link and **Modbus**RTU



The system offers a quick and comprehensive diagnosis of your DC 24 V power supply. It enhances system transparency and significantly increases machine uptime.





Schematic diagram corresponds to an IO link connection.



Description

The intelligent EM12D supply module takes up the DC 24 V supply voltage and distributes it to the installed circuit protectors via the integral connector arm of the REX12D. The EM12D transmits a high number of measuring values, diagnostic information and control commands to a superordinate IO link master or Modbus master at the control level. They include:

Reading measuring values:

Device status / event, Load voltage, load current **Control commands:** Switch ON-/OFF load output Including electronic circuit protectors REX12D and REX22D



Description

There are two main groups of the PM12D power distribution concept of the REX system. In the same system, the user can easily realise not only the + DC 24 V distribution, but also the minus - distribution 0 V (GND).

Typical applications:

- Machine construction



Description

The REX12D electronic circuit protector is only 12.5 mm wide and features push-in technology including a push button. It allows time-saving and maintenance-free wiring without any tools. And what is more: no additional accessories are required when connecting the individual components electrically and mechanically. This helps save time and money!

Different adjustable current ratings help protect not only powerful loads, but also sensitive loads and smallest cable cross sections. Errors can be clearly detected and remedied in a targeted way.



Description

The new REX22D completes the REX system and combines a trip curve with situated, active linear current limitation with the typical slim design. The REX22D provides effective protection for all applications with DC 24 V switch mode power supplies with a small overload capacity and for DC 24 V trip curves designed for drive technology.

Typical applications:

- Machine construction
- Car production
- Automation



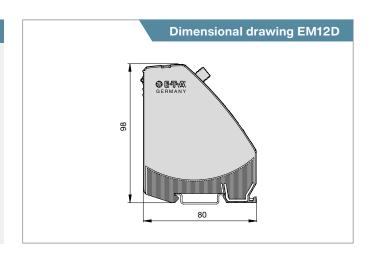
Operating voltage DC 24 V (18 ... 30 V)

Rated current max. 40 A

Quiescent current typically 20 mA

Ambient temperature -25 °C ... +60 °C

More Information www.e-t-a.de/e750



Technical data

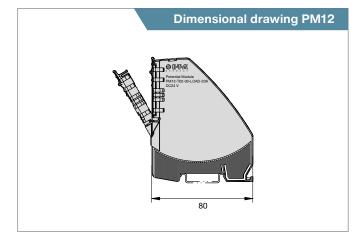
Ambient temperature

Operating voltage DC 24 V (18 ... 30 V)

Rated current max. 20 A

More Information www.e-t-a.de/e750

-30 ... +60 °C



Technical data

Operating voltage DC 24 V (18 ... 30 V)

Rated current single channel: 8 A, 10 A

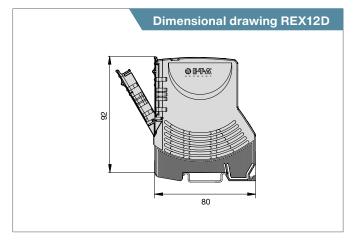
double channel: 1 A/1 A, 2 A/2 A, 3 A/3 A, 4 A/4 A, 6 A/6 A, 1A-10 A

Quiescent current in ON condition: max. 10 mA

Ambient temperature -25 °C ... +60 °C (without

condensation, cf. EN 60204-1)

More Information www.e-t-a.de/e751



Technical data

Rated voltage DC 24 V (18 ... 32 V)

Rated current 1 A... 20 A

fixed or adjustable

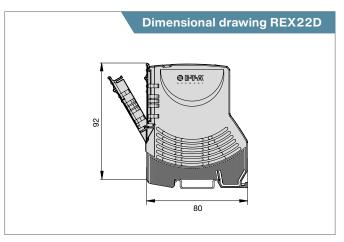
Load circuit disconnection Overload disconnection $(I_{(i)})$

tvp. 3s

Short circuit disconnection (I_{KS})

typ. 0.01 to 1s

Ambient temperature -30 ... +60 °C







Control Plex® CPC12 SYSTEM

Transparency across all levels of the automation pyramid

The CPC12 *Control-Plex*® System has a permanent measuring data logging, -analysis and -processing. This provides the required transparency to detect changes in the production process at an early stage and initiate corrective actions in time.

The integral webserver of the CPC12 bus controller allows direct access to the data of the DC 24 V power distribution. All measuring data and status information can be accessed even without using the field bus interface. This is a special benefit for the maintenance staff, because they can access the required information quickly during the first start-up or in the event of machine breakdowns.

Features

- Integral webserver allows direct access to data
- Measuring values and status information can be transmitted to the superordinate control systems and all

- circuit protectors can be accessed remotely via connection to PROFINET, EtherNet/IP, Modbus TCP or EtherCAT.
- No accessories required to connect the components
- Status indication, measuring value logging and analysis, circuit protector remote control, parametrisation, trip counter and root cause analysis

Benefits

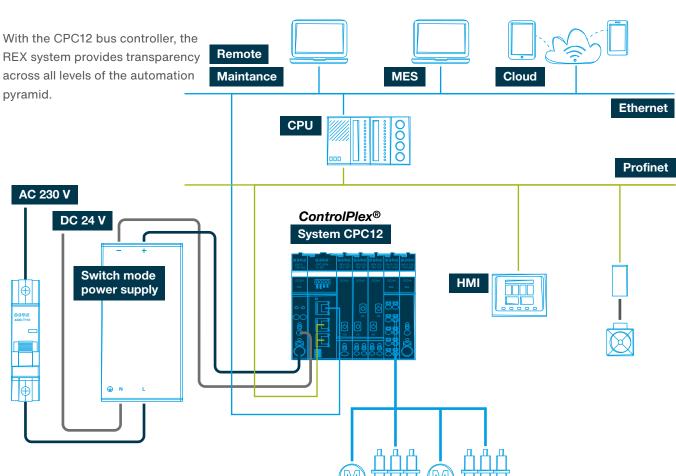
- Increased machine and system uptime through clear failure detection, high transparency and remote diagnosis
- Space-saving through the slim design of the circuit protectors and potential modules
- Increased flexibility of machine planning through a wide range of different modules











Intelligent power distribution



Description

The CPC12 bus controller collects the status information and measuring values of the connected circuit protectors. These data are forwarded to the superordinate control systems via the PROFINET, EtherCAT, Modbus TCP and EtherNet/IP field bus interfaces. This provides transparency and allows remote access to all necessary information and functions of the DC 24 V power distribution.

Typical applications

- Machine construction and process control



Description

The REX12D electronic circuit protector is only 12.5 mm wide and features push-in technology including a push button. It allows time-saving and maintenance-free wiring without any tools. And what is more: no additional accessories are required when connecting the individual components electrically and mechanically. This helps save time and money!

Different adjustable current ratings help protect not only powerful loads, but also sensitive loads and smallest cable cross sections. Errors can be clearly detected and remedied in a targeted way.



Description

The new REX22D completes the REX system and combines a trip curve with inclusive, situational, active and linear current limitation with the typical slim design. The REX22D provides effective protection for all applications with DC 24 V switch mode power supplies with a small overload capacity and for DC 24 V trip curves designed for drive technology.

Typical applications:

- Machine construction
- Car production
- Automation

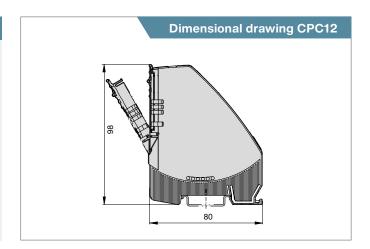


Operating voltage DC 24 V

Rated current max. 40 A

Ambient temperature -30 °C ... +60 °C

More Information www.e-t-a.de/e761



Technical data

Operating voltage DC 24 V (18 ... 30 V)

Rated current single channel: 8 A, 10 A

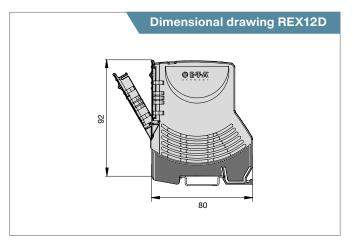
double channel: 1 A/1 A, 2 A/2 A, 3 A/3 A, 4 A/4 A, 6 A/6 A, 1A-10 A

Quiescent current in ON condition: max. 10 mA

Ambient temperature -25 °C ... +60 °C (without

condensation, cf. EN 60204-1)

More Information www.e-t-a.de/e751



Technical data

Rated voltage DC 24 V (18 ... 32 V)

Rated current 1 A ... 20 A

fixed or adjustable

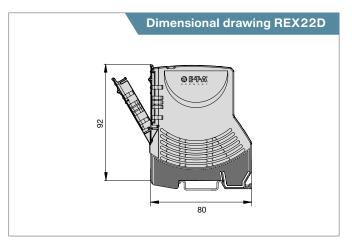
Load circuit disconnection Overload disconnection $(I_{(i)})$

typ. 3 s

Short circuit disconnection (I_{KS})

typ. 0.01 to 1s

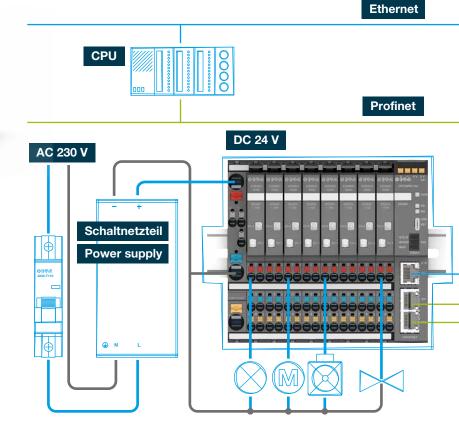
Ambient temperature -30 ... +60 °C







The CPC20 power distribution system allows intelligent and transparent protection of the DC 24 V power distribution. Status information and measuring values of the circuit protectors can be accessed at all levels of the control pyramid thanks to the PROFINET, Ethernet/IP, JSON, OPC UA and MQTT interfaces.



Control Plex® - SYSTEM CPC20

Intelligent DC 24 V power supply - protection included

Intelligent power distribution systems increasingly find their way into industrial production plants. In terms of predictive maintenance, their main purpose is to increase system availability, to ensure stable production processes, to avoid undesired downtimes and to provide system flexibility.

This purpose is best served by the system's consistency from the field level to the cloud. System data are available everywhere and provide the required transparency. Undesirable developments can quickly be identified and remedied. This ensures stable production processes and a constantly high quality.

Besides the PROFINET and EtherNet/IP interfaces, the system has an additional Ethernet interface which allows transmission via JSON, OPC UA and MQTT (in preparation). The operator can also connect to the integral web server and request and analyse all key data of the DC 24 V power distribution.

Features and Benefits

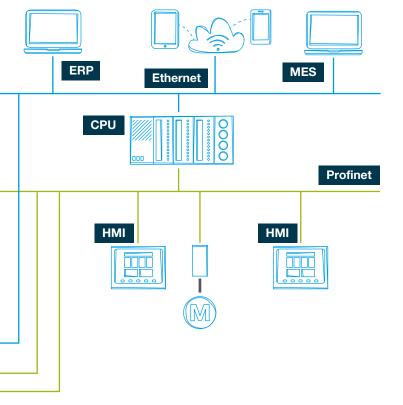
- Permanent data logging and status monitoring
- · Visualisation of measured data
- Profinet and EtherNet Ethernet/IP
- JSON, OPC UA and MQTT interfaces (in preparation)
- Integral webserver
- Separate power supply

Typical applications:

- Plant engineering
- Car production
- Chemicals and steel industry
- Pharmaceuticals and foodstuffs

Benefits:

- Increased system availability through comprehensive diagnostic functions
- Improved protection against voltage dips through selective load protection
- Increased flexibility of system planning through a modular terminal block system



The intelligent CPC20 *ControlPlex*® System protects your DC 24 V power distribution against damages caused by overload and short circuit. The basis is the modular 18plus terminal block system. The ESX60D electronic circuit protector completes the system. It continuously records the load current and the load voltage of the system. The CPC20 bus controller collects all measuring values and forwards them to the connected control systems via PROFINET or EtherNet/IP. The system operator can continuously monitor the power distribution system and detect changes or malfunctions at an early stage.

The CPC20 *ControlPlex*° system prevents undesired downtimes, improves system transparency and stabilises the production process in terms of condition monitoring. The quality of the produced goods and system availability are significantly improved.





Intelligent power distribution



Description

The intelligent 18plus-*ControlPlex*° power distribution system is a compact wiring solution for all load and signal lines of the DC 24 V control voltage. The 18plus module includes a complete mounting and power distribution system for DIN rail mounting, and combined with the line busbars it provides a fully-featured 80 A potential distribution for the DC 24 V control voltage without requiring additional terminals and connecting cables.

Combined with the CPC20, it provides the option to plug in up to sixteen double channel ESX60D electronic circuit protectors and enables communication.



Description

The ESX60D is a smart, double-channel electronic circuit protector, forming an intelligent power distribution system with the CPC20 bus controller and the 18plus-*ControlPlex*° power distribution system. The ESX60D transmits status and measuring values to the superordinate control unit. Thanks to its slim design of only 12.5 mm and its parametrisation it is suitable for a wide range of applications.

- Space-saving design
- Continuous data logging
- Automatic parametrisation
- Reduced stock keeping



Description

The CPC20 bus controller is the central communication module of the CPC20 *ControlPlex*° system. The CPC20 allows communication with up to 32 double channel ESX60D electronic circuit protectors. Their status and their load voltage can be imported, the devices can be controlled and parametrised.

- Separate power supply
- USB service interface, *ELBus*° Extended, JSON, OPC UA and MQTT
- Integral webserver
- Field bus connection



Mounting method DIN rail max. rated voltage DC +24 V

Number of channels 2 x 16 modules (2 x 32 channels)

max. rated 80 A

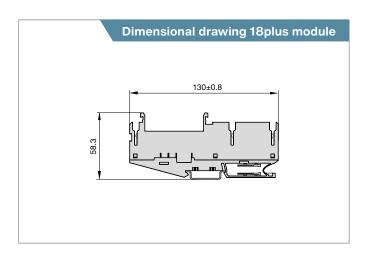
current of supply

max. rated 20 A

current of loads

Ambient temperature -25 °C ... +60 °C

More Information www.e-t-a.de/e602



Technical data

Mounting method Module 18 plus-ControlPlex®

Rated voltage DC 24 V

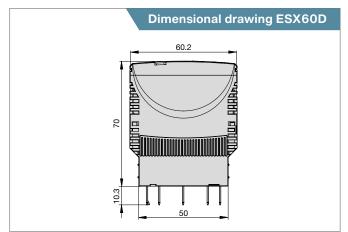
Rated current adjustable between 1A ... 10A

Channels per device 2

Current limitation Typically 1.4 – 1.8 x I_N

Ambient temperature -25 °C ... +60 °C

More Information www.e-t-a.de/e754



Technical data

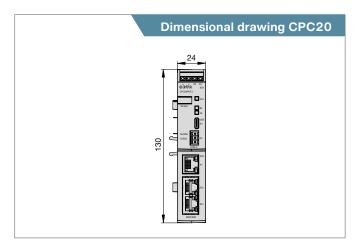
Mounting method DIN rail

Rated voltage DC 24 V

Rated current typ. = 160 mA (with 1 x Ethernet

and 2 x PROFINET)

Ambient temperature 0 °C ... +60 °C







More information about ControlPlex® Rack: www.e-t-a.de/e850





Power distribution



Integration of sensors



Overcurrent protection Active current limitation



Remote control

Control Plex® Back

Reliable - precise - smart

ControlPlex* Rack is the intelligent complete system for power distribution and overcurrent protection, combined with smart control and monitoring technology. The system is designed particularly for the selective protection of minus or plus supplied systems.

Successful applications in many markets

- Power engineering: communications systems, such as control and supply of high voltage networks
- Datacentres: Control and supply of servers
- Telecommunications: Control and supply of system cabinets

Technology

Major applications are telecommunication technology systems, both in the negative (DC -48 V or DC -60 V) and in the positive voltage range (DC 24 V, 48 V, 60 V) at different current ratings. The *ControlPlex*® Rack series does not only offer compact power distribution (including safety, clear layout, space savings, redundancy and selectivity), it also connects the central communication terminals to the customer's control system.

Components of the system

- PDB-CP a standardised *Power-D-Box** with bus board (for plug-in type circuit protectors and control interface sub-assembly), modular extension of the number of channels as well as transparent cable management.
- ESX300-S bus-capable electronic circuit protector, hot-swappable, selective and precise load disconnection and extended local error display via LED.
- RCI11 Remote Control Interface for early detection of failures through continuous recording of measuring data. It provides increased system availability and reduces maintenance time on site, e.g. through manual or web-based remote control and monitoring.
- RSI10 Remote Signalling Interface for provision of potential-free contacts.
- EAI External Alarm Interface can additionally include external encoder signals into the alarm protocol.

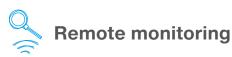
Do you have additional requirements? Our experts will design a suitable system solution for you.







Remote configuration



Our performance profile – your benefits

- Reduced fire hazard through precise, selective failure disconnection
- System stability in the event of a short circuit through avoidance of voltage dips
- Flexibility through hot-swappable components
- Reduced start-up times through plug-in type (application-specific) load terminals and error minimisation through extended display functions
- Reduced maintenance time through measuring data recording and automation via extendable control interface (optional)

Examples for customer-specific configurations of the *ControlPlex*° Rack, provided through many different supply and load terminal options.



Description

The *Power-D-Box*° CP 2 HU allows implementing the plug-in type electronic ESX300-S circuit protectors with different current ratings. The signalling and the conduits are integrated in a compact metal enclosure, protected against brush contact so that live parts cannot be touched. Connection is realised via screw terminals or high-current SUB-D connectors. Available options include back-up fuses, single or redundant circuits, customer-specific marking etc.

Typical applications:

- Power engineering - Telecommunications - Datacom



Description

The electronic ESX300-S minus/ESX300-S plus circuit protector is designed for systems in which the negative or positive pole is protected. Overcurrent and short circuit protection are realised by means of electronic current limitation and disconnection and reliably prevent the destruction of electronic sub-assemblies and load lines. The electronic current limitation also prevents high currents that can cause undesired voltage dips in the event of a short circuit.



Description

In combination with the RCI11, the **EAI300** External Alarm Interface allows recording of external sensor data and external alarm generators as well as alarm signalling in the management system. It includes e.g. additional monitoring and display of door contacts, fire alarm boxes or temperature sensors in the engineering room. It means best possible system transparency and fast intervention in the event of alarms. Thanks to programmable logical links, operating conditions of the ESX300-S can be connected with external encoder signals, allowing automatic switching operations.



Description

The **RCI11** Remote Control Interface allows remote control and monitoring of the system and its connected loads, reducing maintenance costs and providing maximum transparency. It integrates the *ControlPlex®* Rack system into the network environment and into the company's centralised management system. It can request individual measurement data, status condistions and error messages of the ESX300-S, store them temporarily and forward them to the superordinate control unit.

The **RSI10** Remote Signalling Interface ensures reliable detection of critical system conditions via potential-free contact.



Rated voltage DC -48 V, DC -60 V

DC +24 V, DC +48 V, DC +60 V

Rated current Total max. 200 A

Single load max. 30 A

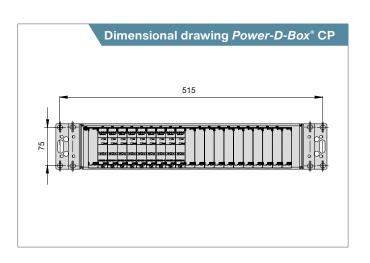
Number of load channels 1 x 19

2 x 9

Cable cross sections Supply max. 50 mm²

Load max. 10 mm²

More Information www.e-t-a.de/e851



Technical data

Rated voltage Minus: DC -48 V, DC -60 V

Plus: DC +24 V, DC +48 V,

DC +60 V

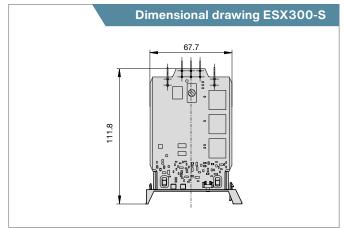
Rated current max. 24 A

Trip current typically 1.2 x I_N

Ambient temperature -20 °C ... +60 °C

More Information www.e-t-a.de/e852 (Minus)

www.e-t-a.de/e853 (Plus)



Technical data

 $\begin{tabular}{lll} \textbf{Rated voltage} & DC + 20 \ V \ ... \ + 75 \ V \end{tabular}$

typically 40 mA at DC 48 V

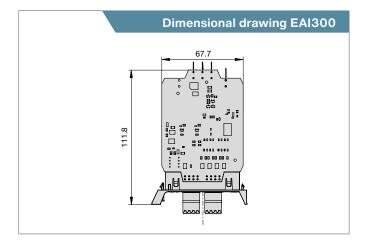
Total current 8 x (physical isolation)

Communication 1 x (physical isolation)

Ambient temperature 2 x (potential-free break

contact)

More Information www.e-t-a.de/e854



Technical data

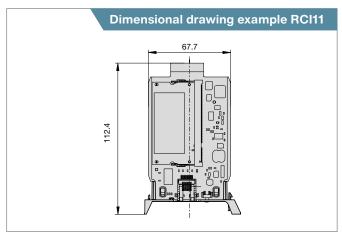
Rated voltage DC 20 V ... DC 75 V

Current consumption RCI11: typ. 80 mA

Protocol support SNMP, SSH, HTTP/HTTPS, NTP,

DHCP (RCI11)

Ambient temperature -20 ... +60 °C







- Tank monitoring of fuel, fresh water and waste water
- Bilge pump control and monitoring
- Air conditioning control
- On-board/off-shore scenarios
- Light control

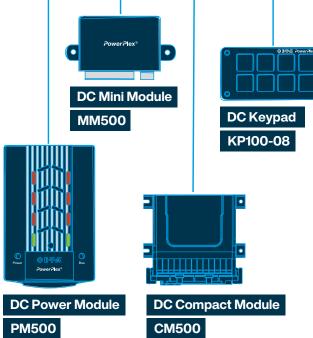
Mobile homes/Caravans application examples

- Tank monitoring of fresh water and waste water
- Heater control
- · Control of step treads or cab beds
- Battery monitoring
- Light control

Individual user interfaces:

Boats, mobile homes, caravans





PowerPlex® SYSTEMS

Efficient engineering - convenient connection and automation

A general increase in automation technology has spread over all industrial areas. Intelligent networks offer lots of new options for on-board electrical systems on boats and in mobile homes. *PowerPlex*® is E-T-A's answer to this development.

Modular design - individual style

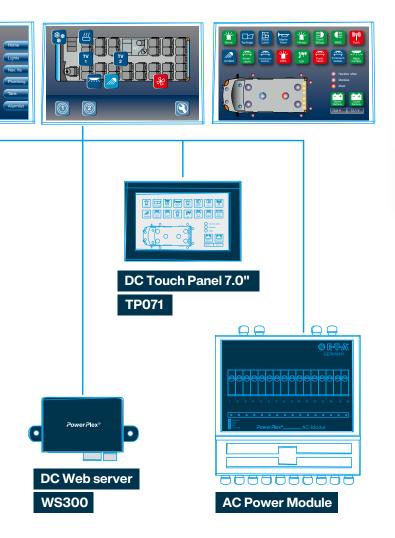
Different DC and AC control modules as well as different operating devices make up the comprehensive <code>PowerPlex®</code> product range for the implementation of on-board electrical systems. The system scope is a direct result of the vehicle specifications and your individual control and automation requirements. They are implemented and programmed by means of the configuration. The communication of the <code>PowerPlex®</code> products is via an SAE J1939 compliant CAN bus, which reliably transmits all relevant data even in critical situations. Our goal is smooth integration of all <code>PowerPlex®</code> products. A <code>PowerPlex®</code> system solution can be quickly installed and put into operation, and it can flexibly be extended. Any subsequent customer requests can be implemented independently at any time.

Convenient, safe and reliable

Smart on-board engineering not only facilitates operation. It also helps save energy and increases safety on board through especially adjusted safety management functions. *PowerPlex®* monitors, informs and alerts the user with regard to malfunctions of the installed on-board electrical system. This ensures a smooth operation and the continuing availability of relevant components. In addition, our remote maintenance feature allows the E-T-A *PowerPlex®* to be globally configured and adjusted by our specialists. This helps minimise breakdowns and maintenance downtimes and the resulting costs.

Visualisation and operator convenience

A clear visual display of operating conditions and command processing provides convenient and reliable operation. We offer various *PowerPlex®*-specific operating concepts – from keypads to tailor-made user interfaces for Touch Displays up to mobile end devices such as smart phones or tablets. Instead of getting out of bed to turn the air condition down, you simply pick up your smart phone.





An all-connecting network. Lights, heating, air con, pumps and more. Convenient and user-friendly control by smart phone or tablet.

PowerPlex® reliably and precisely connects, regulates, controls and monitors all kinds of electrical loads, switches and sensors via CAN. It controls status indications, operating conditions and execution of commands. Various alarm functions inform the user about undesired system conditions of the electrical system. Most of them can be remedied simply with the touch of a button and can also be reviewed by looking at the alarm history. Save time and costs during system planning and wiring. Come and see for yourself – the potentials held by PowerPlex® will convince you.



Description

The *PowerPlex*® HMI devices allow convenient observation and intuitive operation. Visualise status, alarm or error messages. Select your favourite from various keypads or touch displays for your *PowerPlex*® application. Do you have a special visualisation request? You can design individual user interfaces and integrate any Windows-based Touch PC in your system with the *PowerPlex*® Touch PC Software.

Typical applications:

- Leisure boats
- Work boats
- Mobile homes
- Caravan



Description

The *PowerPlex** modules are intelligent control units for DC and AC applications which can be used alone or in combination. Depending on the number of the required inputs and outputs and the complexity of the control jobs, you can select the system components you need. Programming will be done according to your individual automation specifications. Within a *PowerPlex** system, replacement parts will automatically be identified and configured via a neighbouring module.

Typical applications:

- Leisure boats
- Work boats
- Mobile homes
- Caravans



Description

The *PowerPlex*° configuration software is intuitive and easy to understand. No programming expertise is required. The user can define, save and revise individual configurations regarding power distribution, control and monitoring.

The "intelligence" of the configuration is transmitted to the *PowerPlex*® components via CAN bus. Your electrical installation will be completed fast and professionally. All existing configurations from other projects can be uploaded at any time and then be revised and saved.



Description

Our specialists will support you with any services you require regarding products, systems or applications. We assist you with selecting suitable <code>PowerPlex*</code> components and advise you concerning technical queries during system planning, installation and start-up. Many things can be clarified easily and quickly on the phone or via remote maintenance without having to be on site.

Upon request we can provide you with a complete system configuration and tailor-made user interfaces. We will be happy to give you a detailed and comprehensive product training on our *PowerPlex** range.



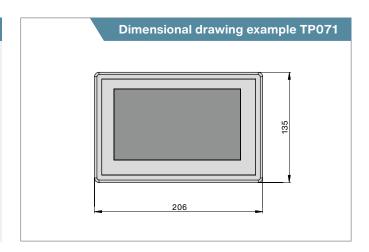
Rated voltage DC 12 V

DC 24 V AC 230 V

Approvals product-specific:

KBA

More Information www.e-t-a.de/e900



Technical data

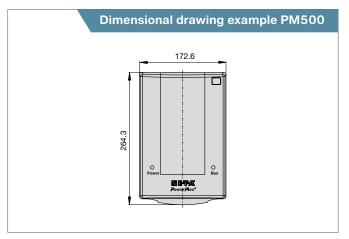
Rated voltage DC 12 V

DC 24 V AC 120 V AC 230 V

Approvals product-specific:

GL, LR, KBA

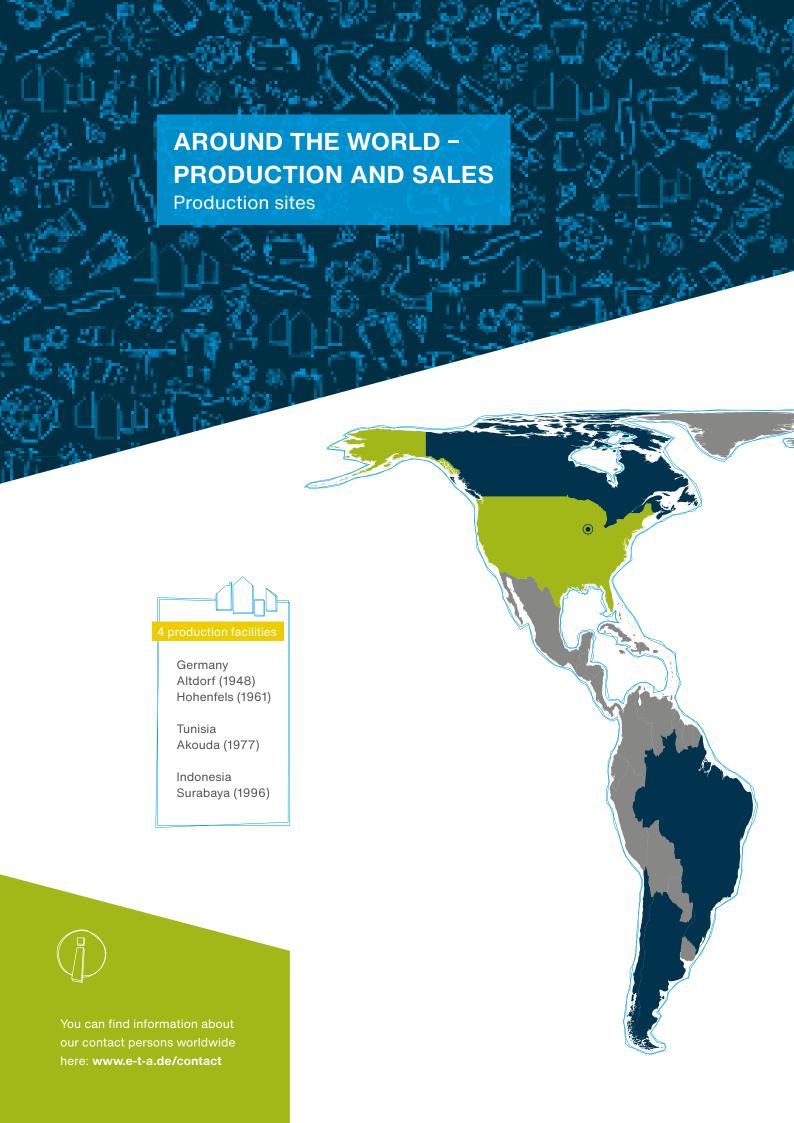
More Information www.e-t-a.de/e900



Technical data

More Information www.e-t-a.de/e900

Technical data







Our E-T-A sales subsidiaries

 Australia (2005)
 Italy (1991)
 Singapore (1997)

 Benelux (1983)
 Japan (1994)
 Spain (1987)

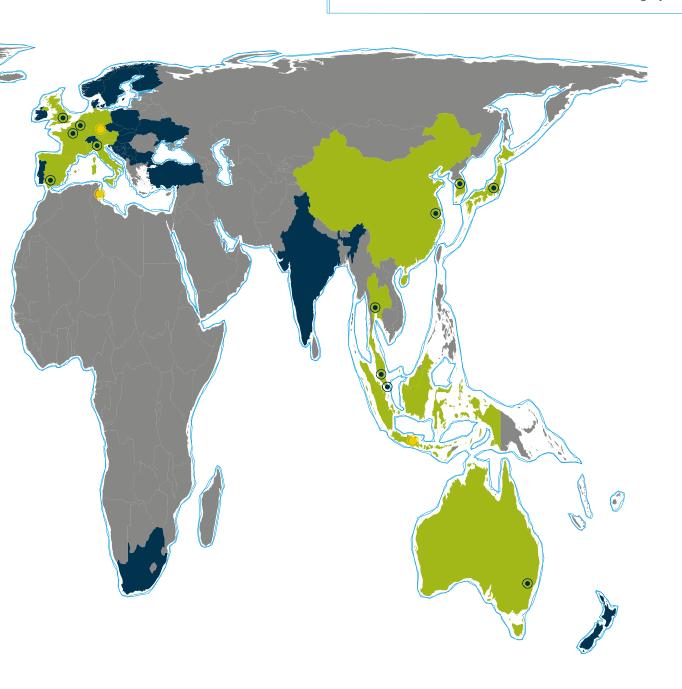
 China (2005)
 Korea (2016)
 Thailand (2006)


 France (1991)
 Malaysia (2009)
 UK (1976)

 Indonesia (2007)
 Austria (1989)
 USA (1955)

E-T-A Representative offices

Argentina Canada Slovakia Brazil New Zealand Slovenia Chile Norway South Africa Denmark Poland Czech Republic Finland Portugal Turkey India Sweden Ukraine Israel Switzerland Hungary







E-T-A Elektrotechnische Apparate GmbH

Industriestraße 2-8 90518 Altdorf Phone +49 9187 10 -0 Fax +49 9187 10-397

Email: info@e-t-a.de